



A double pendulum for lab testing of free fall on 2 DoFs

Lorenzo Marconi, Ruggero Stanga, Francesco Stolzi INFN and Università di Firenze

Massimo Bassan, Fabrizio De Marchi, Giuseppe Pucacco, Massimo Visco. INFN and Università di Roma Tor Vergata

Rosario De Rosa, <u>Luciano Di Fiore</u>, Fabio Garufi, Aniello Grado, Leopoldo Milano. INFN and Università di Napoli "Federico II"

This activity is supported by INFN Commission II





Talk overview

- goal of the activity
- Description of the apparatus (PeTeR)
- present status and results
- next steps and perspectives





The use of torsion pendulums for testing of the flight hardware of Lisa-like space experiments has been already illustrated (see talk by Bill Weber).

Hour goal is the development and a torsion pendulum that is "soft" in 2 DOFs so that the TM is in free-fall in 2 DOFs. This will permit contemporary measurement of force and torque acting on the TM allowing:


- measurement of stray forces and torques on TM
- measurement cross-couplings between different DOFs both in readout and actuation.
- measurement of residual stiffness (force acting on the TM due to GRS motion) both in angle and displacement
- other measurements also permitted by single pendulums (charge, thermal effects, ...)





PETER (Pendolo Traslazionale E Rotazionale = translational and rotational pendulum) is a two stage torsion pendulum developed in Florence with strong support from the Trento Group.

- We borrowed from Trento a copy of the LISA-PF GRS engineering model (4mm gap sensor in Mo and SHAPAL) and a hollow 46mm TM in Al).
- The GRS electronics (from ETHZ) is similar to the LISA-PF one.
- The total length is about 1.7 m
- The double pendulum is enclosed in a vacuum tank (residual pressure about 10⁻⁴ Pa).



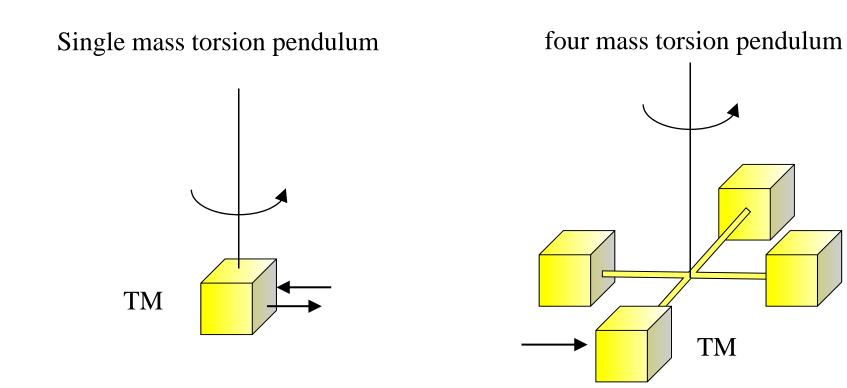


GWADW - Elba -2013



Single stage torsion pendulum configurations





In this case we can only measure a torque acting on the TM

In this case we can only measure a force acting on the TM

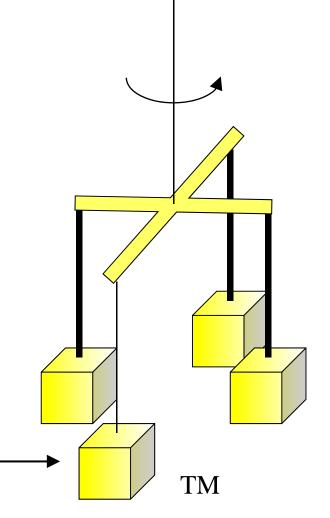


Principle of operation of PETER



With a two stages torsion pendulum we can get two soft DOFs

in this case we can measure both force





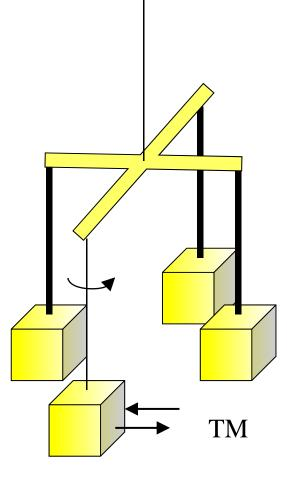
Principle of operation of PETER



With a two stages torsion pendulum we can get two soft DOFs

in this case we can measure both force

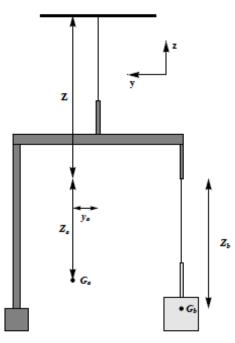
and torque







We have developed a quasi complete analytical model of the pendulum (8 out of 12 DOFs)



for details see:

arXiv:1303.6407v1 [gr-qc] 26 Mar 2013

GWADW - Elba -2013

L. Di Fiore

Inertia matrices (units= [kg m ²])			
$I_{11}^a = 0.182$	$I_{11}^b = 2.76 \cdot 10^{-4}$		
$I_{22}^a = 0.184$	$I_{22}^b = 2.77 \cdot 10^{-4}$		
$I_{33}^a = 2.38 \cdot 10^{-2}$	$I_{33}^b = 3.71 \cdot 10^{-5}$		
$I_{23}^a = -8.13 \cdot 10^{-3}$			
$I_{12}^a = I_{12}^b = I_{13}^a = I_{13}^b = I_{23}^b = 0$			
Masses [kg]			
$m_a = 1.2$	$m_b = 0.11$		
Torsional constants [kg m ² s ⁻²]			
$k_a = 1.8 \cdot 10^{-6}$	$k_b = 7.1 \cdot 10^{-9}$		
Bouncing constants [kg s ⁻²]			
$\kappa_{e_{1}a} = 4804$	$\kappa_{e,b} = 300$		
Lengths [cm]			
$d=15; h_c=3.4; Z=87; Z_b=$	76; $Z_a=43$		


Normal modes frequencies			
mode #	calculated	measured	unit
ν_1	1.3 ± 0.1	1.331	mHz
ν_2	2.2 ± 0.2	2.117	mHz
ν_3	0.41 ± 0.01	0.406	Hz
ν_4	$0.42\ \pm 0.01$	0.4065	Hz
$\nu_{\rm B}$	0.59 ± 0.01	0.58815	Hz
ν_8	0.62 ± 0.01	0.6170	Hz
ν_7	8.05 ± 0.6	7.926	Hz
ν_8	10.9 ± 0.8	10.393	Hz

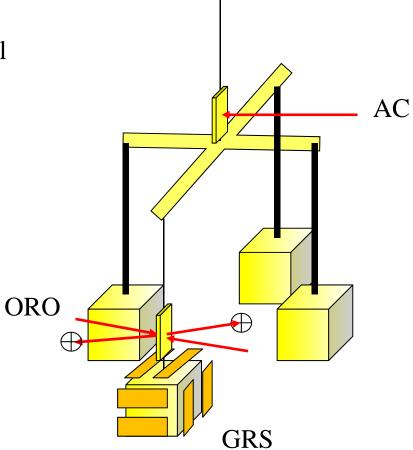


Readout scheme of PETER

The facility ha a redundant readout with combination of different sensors

- Autocollimator at the cross level
- GRS at the TM level
- ORO at the TM level





GWADW - Elba -2013

INFN

i Fisica Nucleare





The activity was started few years ago by the Florence and Rome groups

After a long debugging and commissioning phase, the facility became operational with the two soft DOFs in 2012

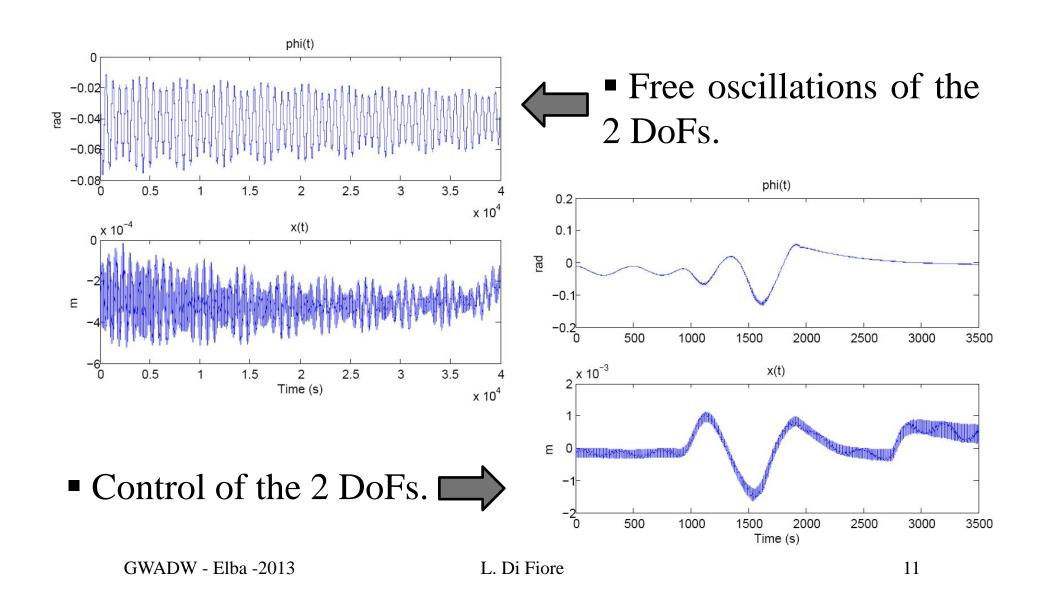
At that time the Napoli group started to collaborate to the activity, at the beginning by developing the servo-loops for pendulum damping and designing an auxiliary TM Optical Read-Out based on optical levers.

The three groups are now working together in a joint effort for the operation of the facility.

There was already a lot of experimental activity devoted to the characterization and debugging of the facility

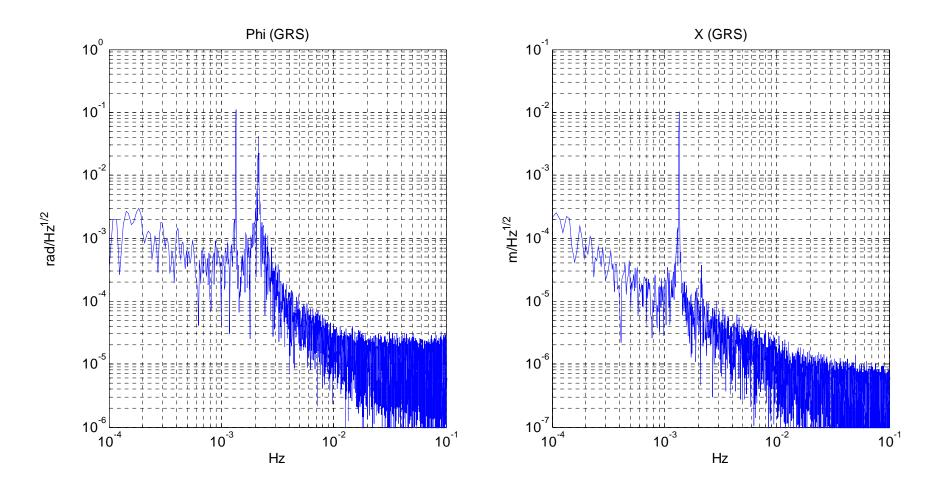


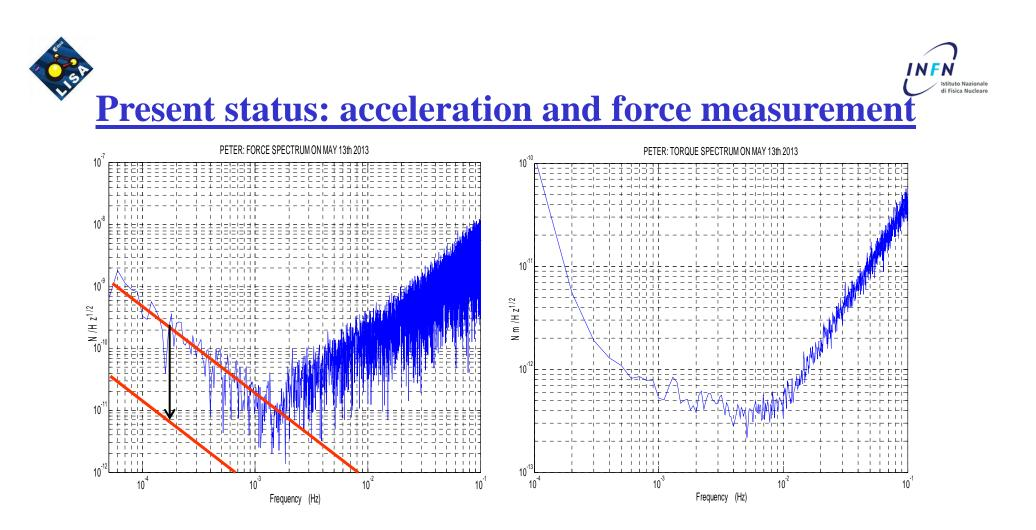












It is clear that the sensitivity is in a large frequency range limited by the large pendulum motion due to environmental noise.

- We need to reduce environmental noise if we want to increase the sensitivity.
- Some work on readout noise is also required



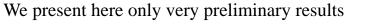
Other testing example: Stiffness measurement

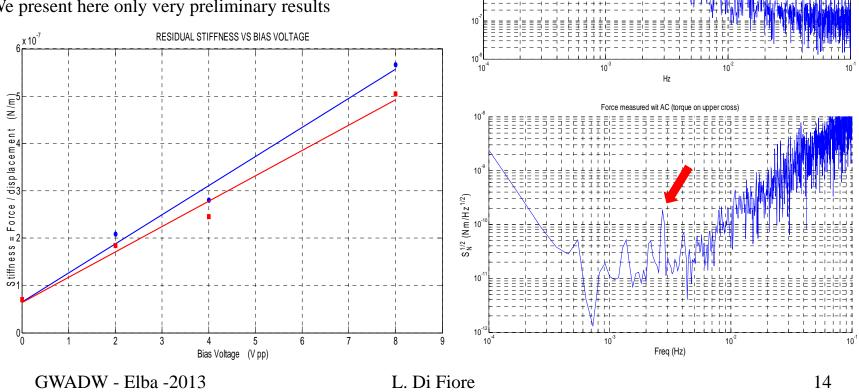


The residual stiffness is the (unwanted) force on TM due to GRS motion.

It is in large part due to GRS electronic bias

It can be measured by moving (square wave 2.8 mHz) the GRS respect to TM of a known amount and measuring the force on the TM





χ_{g^{rs} m/Hz^{1/2} 10}



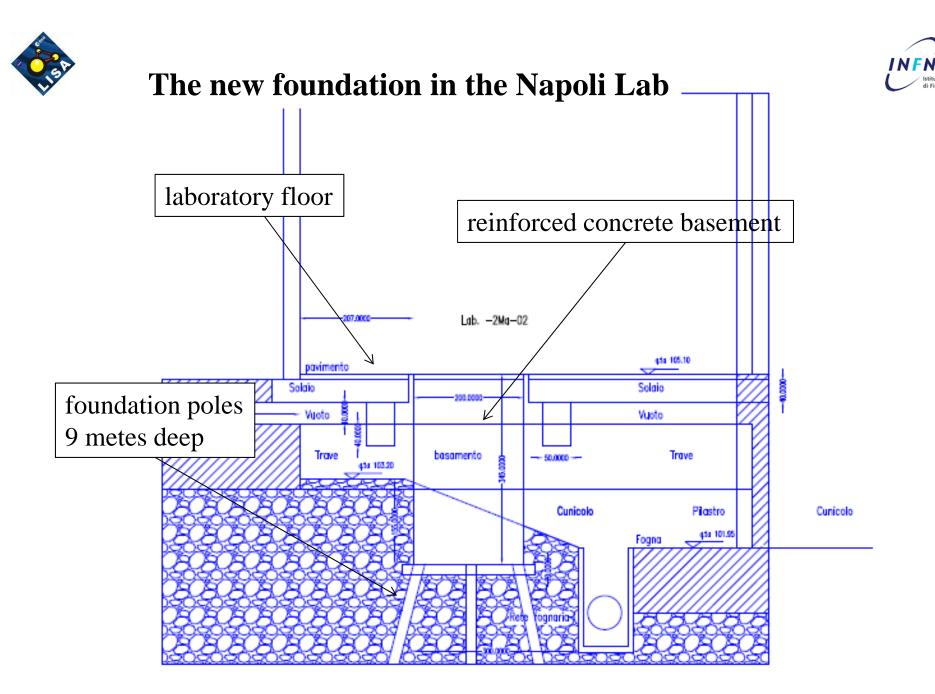


An important motivation is the environmental condition of the lab

- the facility is housed in a large open space building, with lot of human activity around, large temperature fluctuations, air currents etc.
- the base is a large floor connected to the building, it is not very stable and is affected by extra seismic noise due to people moving around.

For this reasons we decided to transfer the activity to Napoli INFN lab and to prepare the lab for receiving the facility:

- We will built a platform with an independent foundation separated by the rest of the building and from the floor of the lab.
- We will house the facility in a thermally isolated chamber



GWADW - Elba -2013

L. Di Fiore

Istituto Nazionale di Fisica Nucleare







We developed in Napoli an Optical Read-Out system to be integrated with the capacitive one in the GRS of future LISA-Like missions


It was extensively tested with bench top prototypes, but only limited testing was performed in free fall condition in collaboration with the Trento group (four mass torsion pendulum)

PETER will be very useful for a complete testing of the proposed ORO set-up in free fall condition

for details see: Astrop. Phys. 34 (2011) 394-400









Conclusions



• PETER is a double pendulum for lab testing of free fall on 2 DoFs

• The facility was completely commissioned and is now operative in Florence INFN lab. The main limitation in sensitivity are due to bad environmental condition in the lab.

• The facility will be transferred to Napoli INFN lab where there should be better environmental conditions.

• The civil ingeniering work in the Napoli lab should start soon and we hope to have PETER up and running in Napoli by the end of this year and to be ready to start the testing activity at the beginning of 2014.

• PETER will be a unique facility for contemporary characterization in two DOFs of the flight hardware of LISA-like space GW missions.





Thank you for your attention

GWADW - Elba -2013

L. Di Fiore