

Risorse Storage HTC

Corso di formazione per utenti - INFN DataCloud 18 Luglio 2024

Daniele Lattanzio INFN - CNAF

Outline



- Introduction
- Storage solutions
- File Systems
- Basic concepts
- Data transfer and data management
- Tape data management

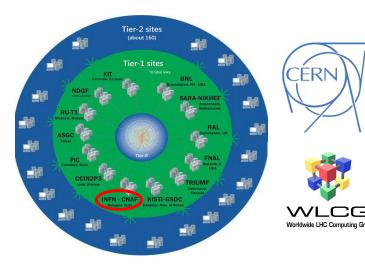
Introduction

The WLCG collaboration



- The Worldwide LHC Computing Grid (WLCG)
- Involves around 170 computing centres in more than 40 countries
- Provides computational resources to store, distribute and analyse the "200 PB of data expected every year from the Large Hadron Collider (LHC) at CERN





The Italian WLCG Tier-1




- Since 2003 the Italian WLCG Tier-1 is located in Bologna
 - providing resources, support and services to storage activities, distribution,
 processing and data analysis
- managed by INFN-CNAF
- **60+ scientific communities** using the data centre
 - not only LHC and not only from the physics field



The Italian WLCG Tier-1



- ~130 PB of disk space
 shared among all nodes
 via a distributed file
 system
- ~189 PB of tape space used as the main long-term storage medium



Storage Solutions

Tiered Storage



- Tiered storage is a data storage environment consisting of two or more kinds of storage delineated by differences such as price, performance, capacity, function
- Any significant difference in one or more of the defining attributes can be sufficient to justify a separate storage tier
 - **Disk and tape**: two separate storage tiers identified by differences in all four defining attributes
 - Old technology disk and new technology disk
 - High performing disk storage and less expensive, slower disk of the same capacity and function.

Why Tape?

- Cost lower than disk
- **Longevity**: lifetime may last decades
 - long term backup
- Large capability
 - e.g: Tape@CNAF: 20 TB/cartridge (50 TB coming soon)
- Easily scalable







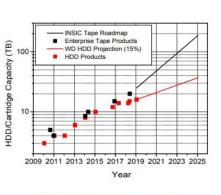
Why Tape?



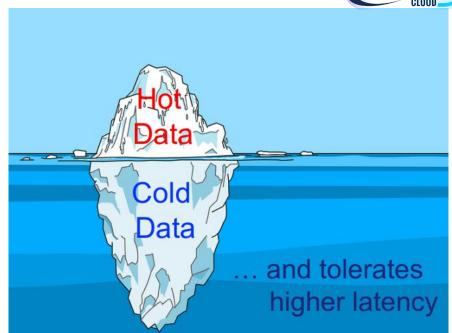
Cost

@ hyperscale HDD Cost 3.7x Tape

Scaling



INSIC Tape Capacity Scaling 34% CAGR to 2029



Storage Resources



Management of storage and access to experiment data:

- "Hot" data, on disk, accessible via distributed file systems GPFS (General Parallel File System) and CEPH
 - o LOCAL (POSIX): via user-interface
 - GRID: via protocols requiring authN and authZ based either on JWT or certificates:

Developed at CNAF

- StoRM srm
- **StoRM WebDAV** https/davs
- XrootD root
- GridFTP gsiftp (dismissing)
- "Cold" data, on tape, available via a complex software stack

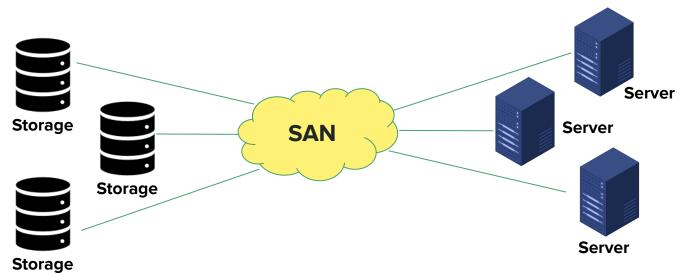




Storage Area Network (SAN)



- A dedicated network interconnecting a shared pool of storage devices to multiple servers, so that the devices appear as a direct attached storage
- Can use different protocols to transport data (FC, SCSI, etc...)



Tape Area Network (TAN)



- The part of the SAN dedicated to the interconnection among servers, libraries and tape drives
- Tape drives can be installed in a central array and attached to the SAN, making them accessible to tape servers on the network





Tape libraries @CNAF



• 2 x IBM TS4500

- 1 tape library with 19 tape drives TS1160 (20TB/cartridge)
 - 102 PB installed, ~50 PB used
 - This library will be moved to the new data center
- 1 tape library with 18 tape drives TS1170 (50TB/cartridge)
 - Acquired and installed at the new datacenter in 2024





File systems

Storage architectures

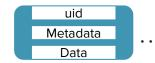


File storage

- POSIX read/write access
- File systems which manage data as a **file hierarchy** with directories and subdirectories
- o In case of cluster file system, the worker nodes belong to the fs cluster and see the storage as a local file system. Jobs perform a direct access to the files and directories

Object storage

- Flat structure
- Each object is a self-contained repository that owns the data, a unique identifier that allows the object to be found over a distributed system, and the metadata that describes the data.
- More effective for handling large amounts of unstructured data
- Highly scalable

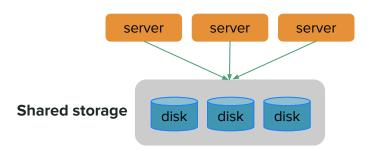


General Parallel File System - GPFS



General Parallel File System / Spectrum Scale

- Software licensed by IBM
- Cluster File System: provides concurrent access to a single file system or set of file system from multiple nodes
- Shared storage structure through collection of multiple disks connected to the cluster nodes
- Redundant: GPFS cluster allows failure of up to 50% of the servers

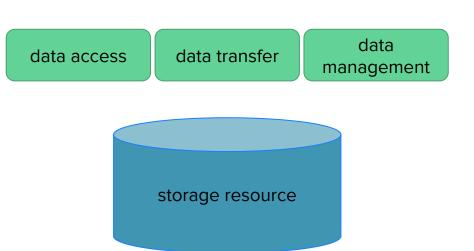


Basic concepts

Storage element



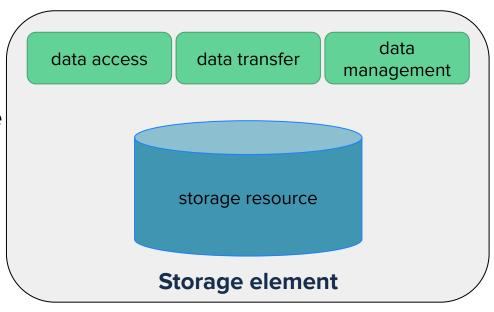
- All data are stored on a data storage resource
- The storage resource is wrapped by storage services exposed to users so to make the data available
- Three categories of interfaces exist:
 - Data access
 - Data transfer
 - Data management



Storage element



- All data are stored on a data storage resource
- The storage resource is wrapped by storage services exposed to users so to make the data available
- Three categories of interfaces exist:
 - Data access
 - Data transfer
 - Data management



File Names



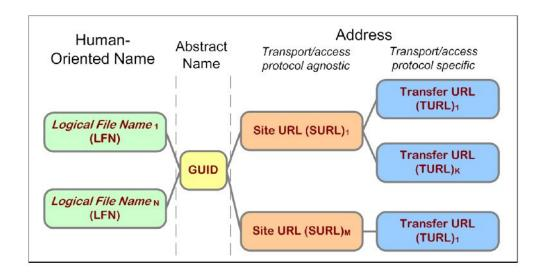
Files in the Grid can be referred by different names:

- Logical File Name (LFN): an alias created by a user to refer to some data
- **Grid Unique IDentifier (GUID)**: a non-human-readable unique identifier for an item of data
- Site URL (SURL): the location of an actual piece of data on a storage system
- Transport URL (TURL): Temporary locator of a replica + access protocol understood by a SE

File Names



 While the GUIDs and LFNs identify a file irrespective of its location, the SURLs and TURLs contain information about where a physical replica is located, and how it can be accessed



Storage Areas



- Storage Areas (SA)
 - Many storage servers, with different transfer protocols
 - StoRM, StoRM WebDAV, XrootD
 - Different types of authN/authZ
 - X509 certificates **VOMS proxy**
 - OIDC JWT
 - A complete and exhaustive list of SA available @CNAF can be found at: https://www.cnaf.infn.it/"usersupport/

aa.wp6		
StoRM WebDAV endpoint	Access point	Root path
xfer.cr.cnaf.infn.it	/DataCloud-Tl	3 /storage/gpfs_escape/datacloud-tl
StoRM WebDAV endpoint	Access point	Root path
xfer-archive.cr.cnaf.infn.it	/belle	/storage/gpfs_data/belle
cta-lst		
StoRM WebDAV endpoint	Access point	Root path
xfer-archive or coaf info it	/cta-lst	/storage/gpfs_data/ctadisk/cta-lst

Data transfer and data management

Data transfer tools



- Common file transfer tools between hosts: FTP, scp/sftp, rsync
 - Great compatibility, widely available, convenient and familiar to many users
- These tools work fine in a local environment, for small and quick, not so-frequent transfers... BUT...
- They are unsuitable for large bulk data transfers and unreliable connections and hosts
- Authentication/authorization mechanisms are difficult to integrate in a distributed environment for large communities
- They perform poorly on a WAN, not making efficient use of available bandwidth for wide area data movement

GridFTP - a data transfer protocol



- Extension of the File Transfer Protocol (FTP) for grid computing
- GridFTP and the corresponding Grid Security Infrastructure (GSI)-based authentication and authorization system have been data transfer pillars of WLCG for many years
- The Globus Alliance supplies both the protocol and a reference implementation for server and client (globus-url-copy)

BUT...

- In 2017, Globus announced the retirement of its open source Globus Toolkit, which provides the reference implementation for the GridFTP protocol
- Work ongoing in DOMA TPC WG to phase out the GridFTP protocol in favor of alternative approaches such as HTTP

XRootD: exTended Root Daemon



- High-performance, fault-tolerant, and secure solution for handling massive amounts of data distributed across multiple storage resources
- Originally developed at SLAC for BaBar experiment and later extended to meet the needs of the LHC experiments at CERN
- **Scalable** to hundreds of servers
- X509 VOMS auth/authz



Data transfer with XRootD



Listing directory:

```
-bash-4.2$ xrdfs root://xrootd-ams.cr.cnaf.infn.it:8082//ls/
```

Download:

```
-bash-4.2$ xrdcp root://xrootd-ams.cr.cnaf.infn.it:8082//test_1906 copia_locale
```

• Upload:

```
-bash-4.2$ xrdcp copia_locale root://xrootd-ams.cr.cnaf.infn.it:8082//test_0809
```

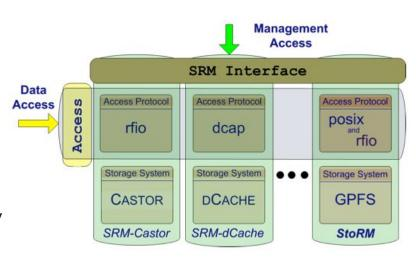
• Removing a file:

```
-bash-4.2$ xrdfs root://xrootd-ams.cr.cnaf.infn.it:8083// rm /test_0809
```

SRM (Storage Resource Manager)



- A Storage Resource: a storage system in the Grid. The basic logical entities of a storage resource are space and file.
- Storage Resource Managers (SRMs): middleware services that provide dynamic space allocation and file management of shared storage components.
- SRMs services agree on a standard interface to hide storage dependent characteristics and to allow interoperability between heterogeneous resources.
- The SRM solution developed and used @CNAF is StoRM.



N.B.: SRMs do not perform file transfers, but can invoke middleware components that perform this job

GFAL - Grid File Access Library



- A simple set of generic and useful command line tools to perform data transfers operations
- POSIX-like API
 - o gfal-ls, gfal-mkdir, gfal-copy, gfal-rm, gfal-sum...
- Work with ANY protocol for both metadata operations and remote I/O: file://, gsiftp://, srm://, http://, root://...
- Supports Third Party Copies (TPC)

GFAL in practice



• Listing directory:

-bash-4.2\$ gfal-ls srm://storm-test.cr.cnafinfn.it:8444/demo

Download:

-bash-4.2\$ gfal-copy srm://storm-test.cr.cnaf.infn.it:8444/demo/myfile.txt myfile_local.txt

• Upload:

-bash-4.2\$ gfal-copy myfile_local.txt srm://storm-test.cr.cnaf.infn.it:8444/demo/myfile.txt

• Removing a file:

-bash-4.2\$ gfal-rm srm://storm-test.cr.cnaf.infn.it:8444/demo/myfile.txt

HTTP/WebDAV



- The Hypertext Transfer Protocol (HTTP): a well-known and widely adopted standard protocol, underpinning the World Wide Web
- WebDAV stands for Web-based Distributed Authoring and Versioning
- Extension of the http protocol which allows users to collaboratively edit and manage files on remote web servers
- It supports file sharing, editing, and versioning directly through a web interface

WebDAV Clients



- The most common WebDAV clients to navigate into the storage area content are web browsers.
 - https://xfer-training.cloud.infn.it:8443/
- HTTP endpoint: anonymous read-only access enabled
- HTTPS endpoint: users access through their X509 certificate is enabled

https://xfer-training.cloud.infn.it

Storage areas:

training

https://xfer-training.cloud.infn.it

Please login with one of the configured providers:

xfer-training

Go back to the storage area index page

StoRM WebDAV



- **StoRM WebDAV** is the StoRM service that provides valid WebDAV endpoints for the experiments' storage areas
- AuthN/Authz possible both with:
 - VOMS proxies
 - OIDC tokens with group-based authorization
- Widely used by many communities
- StoRM WebDAV + token authN/authZ suggested when onboarding new experiments at Tier-1

StoRM WebDAV with tokens



- StoRM WebDAV supports OpenID connect authentication and group-based authorization on storage areas.
- Multiple IAM (Identity and Access Management) instances can be configured; once registered within IAM, an access token can be retrieved with oidc-agent



StoRM WebDAV with tokens



- StoRM WebDAV supports OpenID connect authentication and group-based authorization on storage areas.
- Multiple IAM (Identity and Access Management) instances can be configured; once registered within IAM, an access token can be retrieved with oidc-agent

```
"sub": "b17691a1-b6a1-4aa0-a4b8-43bc6b94a65f",
"iss": "https://iam-t1-computing.cloud.cnaf.infn.it/"
"groups": [
  "eupraxia",
 "dampe",
  "litebird",
  "newchim",
 "luna",
  "km3net",
  "gamma",
"preferred_username": "dlattanzio",
"organisation_name": "t1-computing",
"client_id": "05e11c51-16fa-4b53-a960-dc1d3fa1e846",
"scope": "address phone openid offline_access profile
"name": "Daniele Lattanzio",
"exp": 1721119262,
"iat": 1721115662.
"jti": "cfbc91da-7d44-4753-b2c3-4727bc428d64",
"email": "daniele.lattanzio@cnaf.infn.it"
```

StoRM WebDAV with tokens



- An access token can be retrieved using oidc-agent:
 - start the oidc-agent service
 - register a client (only the first time)
 - load the client configuration
 - get an access token and store it in a environment variable

```
[dlattanzio@ui-tier1 ~]$ eval `oidc-agent-service use`
16626
[dlattanzio@ui-tier1 ~]$
[dlattanzio@ui-tier1 ~]$ oidc-add t1-computing
Enter decryption password for account config 't1-computing':
success
[dlattanzio@ui-tier1 ~]$
[dlattanzio@ui-tier1 ~]$ export BEARER_TOKEN=$(oidc-token t1-computing)
[dlattanzio@ui-tier1 ~]$
```

Data management with StoRM WebDAV



• Listing directory:

gfal-ls https://xfer-training.cloud.infn.it:8443/training

• Download:

gfal-copy https://xfer-training.cloud.infn.it:8443/training/file.txt file_local.txt

• Upload:

gfal-copy file_local.txt https://xfer-training.cloud.infn.it:8443/training/file.txt

• Removing a file:

gfal-rm https://xfer-training.cloud.infn.it:8443/training/file.txt

Tape data management

Tape data management



- Data on tape need to be copied on a disk buffer to be accessed
- The buffer is a disk (detached and generally different from the actual disk) that serves as a temporary platform for files that must be migrated or have been recalled from tape
- This is not a static disk but once it is full, the oldest and already migrated files are deleted by the garbage collector
- Migration: moving a file from disk buffer to tape
- Recall: moving a file from tape to disk buffer

Tape data management



- Migrate files to tape: when a file has to be moved to tape, one needs to put it into the buffer disk. From there, data will be automatically migrated to tape after a certain time
- Recall files from tape: to recall files from tape using VO, you can use "clientSRM bol" (Bring On Line) command
- For details on Tape usage @T1: https://confluence.infn.it/display/TD/Tape

clientSRM ls -l -v NIG -e httpg://storm-fe-archive.cr.cnaf.infn.it:8444/ -s srm://storm-fe-archive.cr.cnaf.infn.it:8444/ams/\${your_file}

Based on the information shown in the output, it is possible to locate the file by checking the value of the fileLocality line:

-[0] fileLocality=0 the file is on disk
-[0] fileLocality=1 the file is on tape
-[0] fileLocality=2 the file is both on disk and tape

Where is my file?

StoRM Tape REST API



- Data stored on tape can also be recalled with HTTP protocol, thanks to the development of a common HTTP REST interface within the WLCG community in support of the transition towards srm-less recalls
- Integrated with GEMSS (Grid-Enabled Mass Storage System)
- It supports authentication mechanisms based on VOMS proxies and tokens
- Developed at CNAF

Garbage collector



- GEMSS triggers a **periodic scan** of GPFS file system
- New files are migrated to tape through TSM (Tivoli Storage Manager)
- When the file system occupancy reaches a configured high threshold, the
 GPFS garbage collector starts to remove files from disk buffer
- Deletion ends when the file system occupancy reaches a configured low threshold

References



- 1. **Tier-1 User-GUIDE**: https://confluence.infn.it/display/TD
- 2. StoRM-Webday with tokens:
 - $\underline{https://confluence.infn.it/display/TD/Data+transfers+using+http+endpoints\#Datatransfers}\\ \underline{usinghttpendpoints-TokensWebDAV}$
- 3. Monitoring Tier-1 https://t1metria.cr.cnaf.infn.it/
 - a. File systems quota and occupancy https://www.cnaf.infn.it/"vladimir/gpfs
- 4. StoRM https://italiangrid.github.io/storm/documentation/functional-description/1.11.2/
- 5. Indigo IAM https://github.com/indigo-iam/iam
- 6. OIDC-agent https://github.com/indiqo-dc/oidc-agent
- 7. gfal2-utils https://github.com/cern-fts/gfal2-util

Thanks for the attention