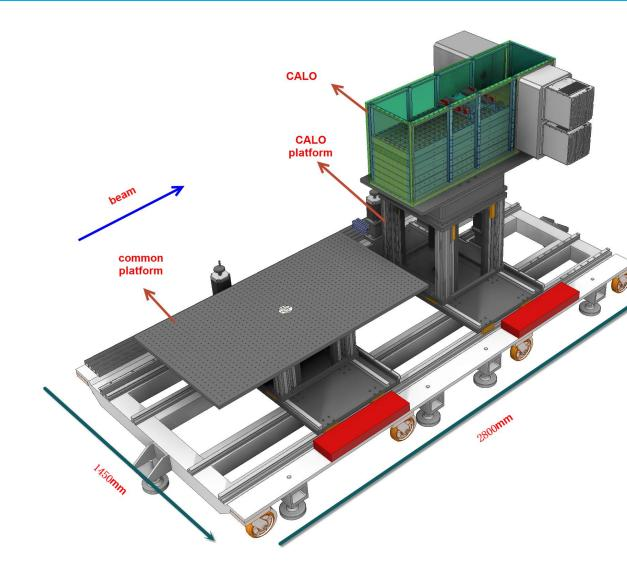


Ruijie Wang
Ihep
20230427

### Beam support table for 2023

- Beam support table for 2023
  - CALO platform
  - Common platform
- It can used in T9 and H4
- Size: 2800mm×1450mm
- Total load: ~600kg



# **CALO** platform

CALO paltform ~450kg

- Body size :  $1066 \text{mm} \times 334 \text{mm} \times 473 \text{mm}$ 

-Y: 400mm

-Z: 300mm;

-X: 300mm;

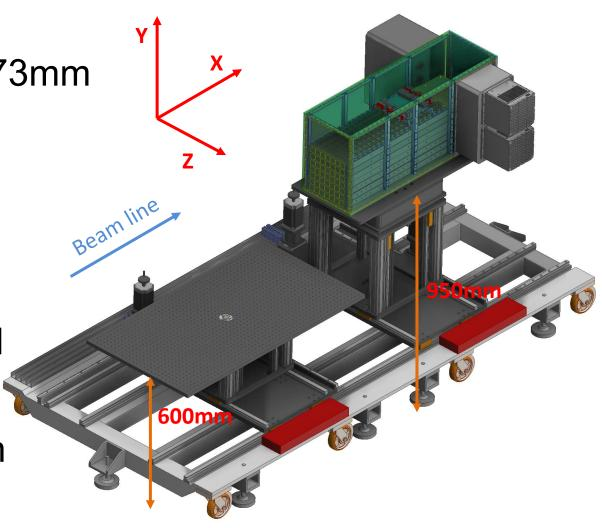
- Rotation: 360°

Distance form Top plate to ground

950-1350mm

- Moving Location accuracy: 0.5mm

Rotation accuracy :0.5°



## Common platform

#### ■ Common platform ~150kg

For all the other directors;

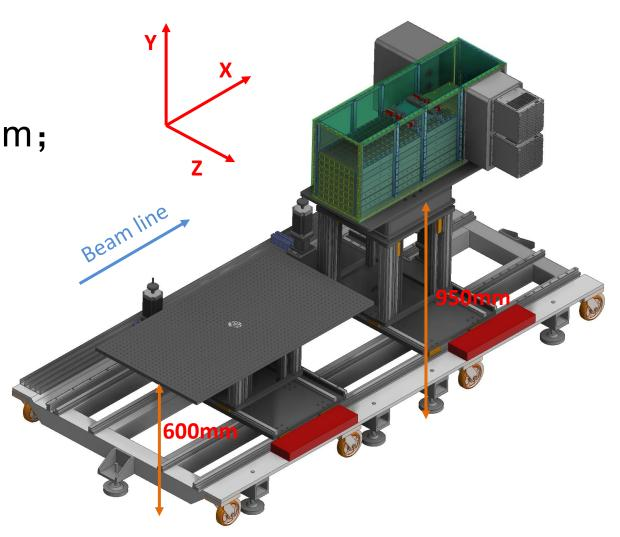
Size of top plate: 1300mm×700mm;

 M6 threaded holes uniformly distributed on the top plate;

 The min distance from top plate to ground is 600mm;

-X: 200mm;

-Z: 200mm;



#### Issues to be confirmed

- You can find 3D model in this link:
  <a href="https://ihepbox.ihep.ac.cn/ihepbox/index.php/s/G6HuemLVsyYeajo">https://ihepbox.ihep.ac.cn/ihepbox/index.php/s/G6HuemLVsyYeajo</a>
- The size of top plate for Common platform
- Accuracy requirement of common platform
- Min height of common platform (Is 600mm ok?)
- Load requirement (150kg)
- Moving distance (200mm)
- Any special requirements for electrical control ?