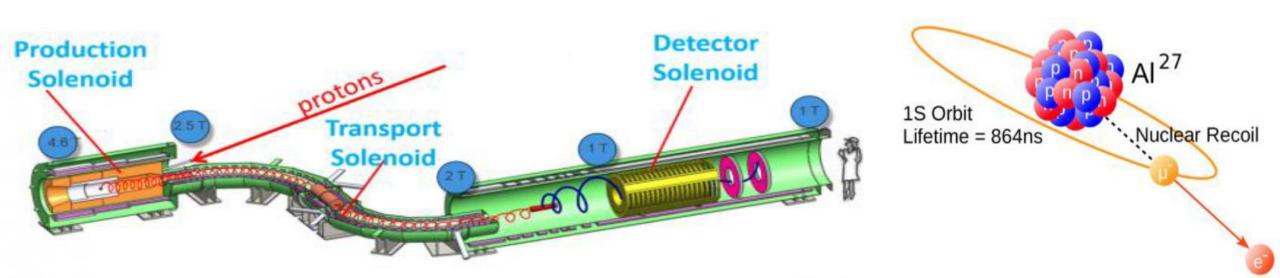
THE CALORIMETERS OF MU2E AND MEG EXPERIMENTS

Ruben Gargiulo – INFN Frascati National Laboratories Bari – INFN Future Detectors 2022 – 17/19 October 2022




THE MU2E EXPERIMENT


- In construction at Fermilab, Mu2e will search for $\mu^- \rightarrow e^-$ conversions in muonic atoms. This process:
 - happens in a coherent nuclear interaction, with the emission of an e^- with $E_e \sim 105$ MeV = m_{μ}
 - is a Charged Lepton Flavor Violation (CLFV), unobservable in the Standard Model, so any observation is a New Physics evidence
- Mu2e will measure $R_{\mu e} = #$ conversions / #nuclear captures. The single-event sensitivity is 2.2×10^{-17} , i.e. a $\times 10^4$ improvement
- Over 10¹⁰ µ-/s stopped in an aluminium target for three years, with a magnetic transportation and selection system
- 1.7 us pulsed beam to reject prompt backgrounds + hermetic veto with scintillators to reject cosmic-ray backgrounds by a factor 10⁴
- Conversion electrons observed by a very precise straw-tube tracker and a fast calorimeter




MU2E CALORIMETER OVERVIEW

- Very precise Mu2e tracker (σ_p <200 keV/c) not sufficient for Mu2e aims \rightarrow Calorimeter needed to provide:
 - Stand-alone trigger Track-seeding Electron/muon separation for cosmic-rays rejection
- Physics requirements: $\sigma_E / E < 10\%$, $\sigma_t < 500$ ps and good pileup handling \rightarrow Granular calorimeter with fast pure CsI crystals
- High particle fluxes (20 kHz/cm²) in a very harsh environment (50 krad total ionizing dose):
 - 1T magnetic field \rightarrow Silicon sensors
 - 320 nm CsI light \rightarrow Custom UV-extended SiPMs
 - Intense low-p beam background \rightarrow Two annular disks










- 10^{-4} Torr vacuum \rightarrow Low outgassing components and powerful cooling system
- Detector accessible once in 6 months \rightarrow Redundant readout with 2 SiPM arrays

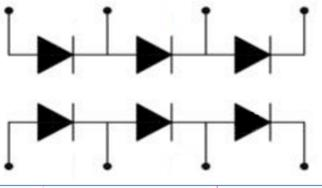
MU2E CALORIMETER DAQ

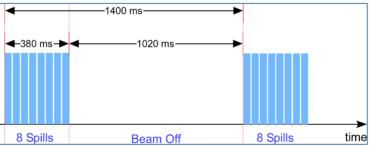
- Good pile-up handling needed \rightarrow Scintillation τ <30 ns Two series of 3 SiPMs to reduce capacitance Fast preamps in front-end electronic boards
- 2700 channels with 200 MHz 12 bit digitizers in DIgital ReAdout Controllers
 - 140 DIRAC boards (20 ch. each) with FPGAs for zero-suppression, pile-up handling and throughput reduction, housed in electronics crates
- 8GB/s calorimeter DAQ output, with Mu2e maximum storage limit of 0.7GB/s
 - Online trigger based on PC servers and exploiting beam-off periods





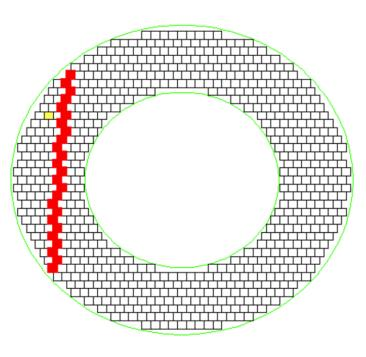


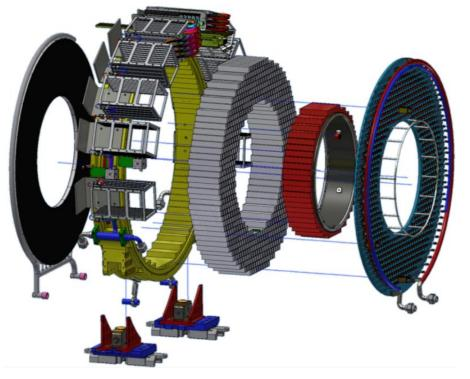





MU2E CALORIMETER CALIBRATION

- High stability required at run time \rightarrow Multiple calibration methods available:
 - SiPM+FEE Gain monitor using a green laser light transported with optical fibers
 - Cosmic rays calibration, for energy equalization and time-offset alignments
 - Low energy 6 MeV gamma rays from fluorine-containing liquid activated with a neutron DT generator
 - Low material-budget carbon-fiber/aluminium honeycomb front plate with integrated pipes

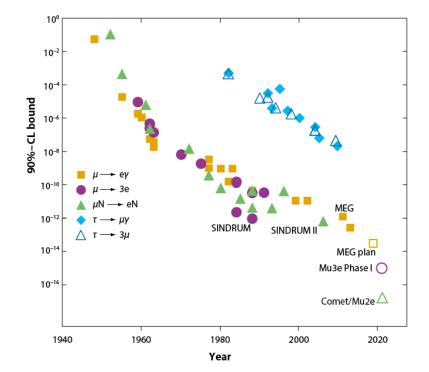


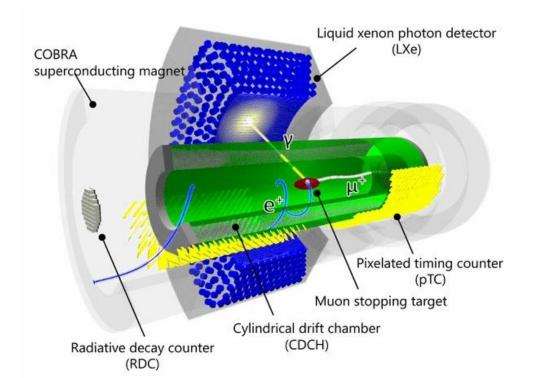




COMPARISON WITH MEG/MEG-II

- Muon to Electron Gamma CLFV search at PSI, looking for the $\mu^+ \rightarrow e^+ \gamma$ decay
- MEG published a limit on the branching ratio at a level of 10⁻¹³, MEG-II (in commissioning) will improve by a factor 10
- MEG-II observes a signal \rightarrow Mu2e also should see a bump, but converse not true
- Over $7x10^7 \mu^+/s$ stopped in a plastic target (no muonic atoms), to fix the kinematics
- ~53 MeV conversion positrons and photons observed with Drift Chamber + Pixelated Timing Counter + Gamma Detector





MEG-II CALORIMETER OVERVIEW

- High energy resolution (~1%) needed at ~53 MeV \rightarrow Homogeneous calorimeter
- Photons-only detector \rightarrow No energy loss in the walls \rightarrow Scintillating liquid calorimeter suitable
- High rates → Liquid Xenon (fastest scintillating noble gas with ~180 nm light emission, 2.2 ns singlet lifetime and 27 ns triplet lifetime)
- Non-uniform response reduction \rightarrow Substitution of MEG PMTs in the inner region with custom VUV-extended SiPMs

