Status of SuperB Project



Guy Wormser
On behalf of the SuperB Project
LAL Orsay
La Thuile, March 5, 2011





Take home Message

- SuperB is approved by the Italian governement!
- 19 M€ received in 2010, 50 M€ will follow in 2011
- First large scale project in Europe besides
 CERN since HERA in ~1985
- First beams in 2016. 15 ab-1 per year
- SuperB key tool to unravel New Physics in complement to the LHC





Talk outline

- Physics goal of SuperB in a nutshell
- SuperB is approved !!!
- SuperB Physics reach
- The machine design
- The detector and detector R&D
- Conclusion



Flavour physics in the LHC era

- The main objective is to unravel the flavor structure of the New Physics and the mechanisms causing its specific pattern
- Very good sensitivity to NP thru CP violation asymmetries and rare decays
- Double-prong attack on the quark and lepton sectors





A conversation between Flavour Physics and LHC energy frontier discovery program

- When evidence is found for New Physics at the LHC, attention will turn to understanding the details
 - Is it SUSY? What type of symmetry breaking?
 - Is it extra dimensions? Are they warped?
- SuperB/LHCb will be crucial to an understanding of the flavor sector of any type of new physics
 - Is there charged lepton flavor violation?
 - Are there new CP phases ?
 - Is there a charged Higgs ?
 - Is there minimal flavor violation in the (s)quark sector?





Is there a no-loose theorem?

- In the assumption of a MFV scenario, is the LHC mass range well covered?
- Is the sensitivity in the leptonic sector meaningful in the LHC era?
- The answer is PROBABLY YES if you can integrate at least 75 ab-1 with a Super B machine
- This requires a luminosity in excess of 10 ³⁶ during 5 years



The approval and funding process (1)

- In March 2010, the Italian government preselected a list of Flagship projects, as part of an economy stimulus package. SuperB was ranked first in this list.
- On December 3, 2010, the government decided to immediately release funds for 6 of these projects, among which SuperB, the largest of them.
- This was presented to both Chambers of the Italian parliament and were approved on December 15, 2010. A sum of 19 M€ was allocated for SuperB and transferred to INFN!



Progetti Bandiera

(not by alphabetical order!)

March 2010

Gli interventi

Progetto	Settore	Valore stimato (milioni)
Super B Factory	Fisica	650
Cosmo - Skymed II generation	Aerospazio	N.D.
Epigenomica	Medicina	N/D.
3N - Network nazionale delle nanotecnologie	Industria	300
Ritmare - Ricerca ita. per il mare	Industria	795
Sintonia - Sistema integrato di telecomunicazioni	Aerospazio	•/1
Ipi - Invecchiamento e pop. isolate	Medicina	90
Agro Alimentare	Agricoltura	100
L'ambito nucleare	Energia	53,5
Recupero e rilancio della Villa dei Papiri	Beni cluturali	20
Elettra-Fermi-Eurofel	Industria	191
Astri - Astrofisica con specchi a tecnologia replicante italiana	Aerospazio	
Controllo delle crisi nei sistemi complessi socio-economici	Economica	30
La fabbrica del futuro	Industria	30





Funded Flagship Projects December 2010

Gli interventi

Settore	Valore stimato (milioni)
Fisica	680
Aerospazio	N.D.
Medicina	N.D.
Industria	300
Industria	295
Aerospazio	•1
Medicina	•0
Agricoltura	100
Energia	53.5
Beni cluturali	20
Industria	191
Aerospazio	•
Economica	30
Industria	
	Aerospazio Medicina Industria Industria Aerospazio Medicina Agricoltura Energia Beni cluturali Industria Aerospazio Economica





Extracts from official documents of Italian Government and Italian Parliament

SENATO DELLA REPUBBLICA

XVI LEGISLATURA

N. 303

ATTO DEL GOVERNO
SOTTOPOSTO A PARERE PARLAMENTARE

Schema di decreto ministeriale recante ripartizione del Fondo ordinario per gli enti e le istituzioni di ricerca, per l'anno 2010



Ministerial act sent to parliament on DEC 3, 2010

The SuperB paragraph

All'Istituto Nazionale di Fisica Nucleare (INFN) viene accordato, nell'ambito dei progetti bandiera, un contributo di € 19.000.000,00 a del progetto pluriennale di ricerca "SuperB Factory", avente quale obiettivo la realizzazione di un acceleratore per elettroni e positroni ad alta luminosità in grado di rispondere ad esigenze di ricerca di base e di fisica applicata. Il progetto vede il coinvolgimento di enti e Università, nonché di aziende dei vari settori di attività. Numerose e prevedibili appaiono le ricadute in settori di interesse del paese, soprattutto nei confronti dell'ampliamento di orizzonti scientifici di base e particolari applicazioni riguardanti la rivelazione di particelle, tecniche avanzate di simulazione, metrologia nanometrica etc.





The approval and funding process (2)

- The Italian parliament decided that an envelop of 8% of the Research budget, ie 150 M€ per year, will be devoted to the multi-year funding of these projects
- In parallel, INFN prepared in its 'Piano Triennale' 2010-2012 a funding profile for the SuperB project. This plan has been approved by the governement.
- As a result, 50 M€ will be allocated to SuperB in 2011.



The act says that 8% of the Full Budget of the Research agencies will be used from now on to ensure the full funding of the multiyear Progetti Bandiera.

SuperB is the only one quoted as multiyear.

Inside the 8% national '(150 M€ per year) stays comfortable the 270 M€requested by INFN in 5 years .

The Minister Act was finally approved by the Senate and Chamber on Dec 14 and 15, 2010

http://www.camera.it/453?shadow_organo_parlamentare=150 0&bollet=_dati/leg16/lavori/bollet/201012/1215/html/07

Quanto alle indicazioni per il biennio successivo – da fornirsi ai sensi del disposto di cui all'art. 7 comma 2 del citato decreto legislativo 204/1998 – il provvedimento che si sottopone alle valutazioni delle Commissioni parlamentari prevede che gli enti destinatari delle assegnazioni potranno considerare quale dato certo per la predisposizione del proprio bilancio di previsione 2011 l'87% delle assegnazioni ordinarie stabilite per il corrente esercizio. Tale indicazione è in linea con quanto disposto dall'art. 4, comma 2, del D.Lgs. n. 213/2009 di riordino degli enti, che stabilisce che a decorrere dal 2011 una quota non inferiore al 7% dello stanziamento, con progressivi incrementi per gli anni successivi, dovrà essere destinata "al finanziamento premiale di specifici programmi e progetti, anche congiunti, proposti dagli enti" e che "I criteri e le motivazioni di assegnazione della predetta quota sono disciplinate con decreto avente natura non regolamentare del Ministro". In attuazione della predetta disposizione nel 2011 un accantonamento pari al 7% del Fondo verrà destinato alle finalità di cui al citato decreto legislativo. Un ulteriore accantonamento, corrispondente all'8% delle disponibilità del Fondo, verrà invece utilizzato per dare continuità al

11

INFN Triennal plan (2010-2012)

			_									
	Componenti Super B	Y1	Y2	Y3	Y4	Y5	Y6	Y7	Y8	Y9	Y10	
	Sviluppo Acceleratore (130 M€)	20	50	60								
	Costruzione infrastrutture, Sviluppo damping rings, Sviluppo transfer lines, Messa in funzione linac, Damping lines transfer lines, Costruzione facility end-user											
	Sviluppo Centri Calcolo (43 M€)	5	15	23								
	Sviluppo progettazione costruzione centro di calcolo per analisi dati											
	Completamento Acceleratore (126 M€)				42	42	42					
	Installazione componenti negli archi acceleratore, Installazione zona di interazione, Messa in funzione acceleratore											
	Utilizzo installazione (80 M€)							20	20	20	20	
	Costi operazione e manutenzione acceleratore											
	Totale Infrastrutture tecniche	25	65	83	42	42	42	20	20	20	20	
	(379 M€)											
	Overheads INFN	2.3	5.9	7.5	3.8	3.8	3.8	1.8	1.8	1.8	1.8	
	(34.3 M€ equivalente al 9%)											
	Cofinanziamento INFN (150 M€)	15	15	15	15	15	15	15	15	15	15	1
1												1

The act of Minister is linked to the Plan of INFN

The Three Year Plan of INFN, that each year is updated and extended by one year) approved in 2011 by the Board of Directors of INFN contains the spending profile for the SuperB construction. It was submitted to the Ministry of Science (MIUR) and accepted.

What needed now to guarantee the funding continuity? A Program Agreement signed by INFN and Minister.

i.e. INFN accepts the funding plan and the conditions given by Ministry (monitoring, evaluation)

Money will be given year by year subject to fulfill the conditions.

In 2011 extra 50 M€ expected.

The theoretical schedule

ID	Task Name	Duration	2010		2011		2012		2013		2014		2015	
			噩	H2	H1	H2	H1	H2	H1	H2	H1	H2	H1	H2
1	Aprrovazione	0 wks	₽	553										
2	Infrastrutture	149 wks							-					
3	Progetazione edilizia civile	52 wks			<u>.</u>									
4	Gara edilizia civile	19 wks												
5	Costruzione Tunnel, Edifici, e Sala sperim	78 wks					<u> </u>							
6	Progeto/gara Linac, DR, & BTL	104 wks					يسسي		╬╗║					
7	Progetto e gara Elettr., Raffredd., Cryo.	104 wks	Ĭ إ)	8									
8	Progetto & Costruzione Acceleratore	260 wks									-			
9	Progettazione acceleratore	78 wks				T								
10	Costruzione magneti	104 wks	│											
11	Costruzione sistema vuoto	104 wks	1 F	₩				****	┋╫╫					
12	Costruzione supporti	104 wks				Ī				h				
13	Costruzione utilites	104 wks					T T							1
14	Costruzione controlli	104 wks						V	ė da		ġ			
15	Costruzione RF	104 wks	1								•			
16	Costruzione alimentatori	104 wks											.	
17	Installazione Acceleratore	117 wks	1							-	•			
18	Installazione nel tunnel	110 wks												1
19	Installazione Zona Interazione	52 wks	1							X				
20	Installazione Linac, DR, & BTL	65 wks							T Table	*****	ļ.	Т		
21	Commissioning Acceleratore	78 wks	1											
22	Commissioning Linac	39 wks	† 📗										****	
23	Commissioning Fasci	26 wks	1										*	
24	Prime collisioni	0 wks	† 🗄											



Key milestones

- Site choice Summer 2011
- Start civil engineering End 2011
- Machine end Detector TDR end 2011
- Start machine installation Early 2013
- First collisions Beg 2016
- (Many machine elements are reused from PEP-II)





SuperB scope

- The SuperB project covers :
 - An asymmetric e+e- collider for B, tau and charm physics with a polarized e- beam
 - A very intense light source with 3, growing up to 10, light beamlines
 - A SuperB detector
 - A very large computing system
 - Site and infrastructure





SuperB Machine is an international project

- 3 main sources of income for material:
 - The 270 M€ coming from the Italian government
 - In-kind contribution from US : PEP-II hardware (value estimated around 120 M€)
 - An estimated 100 M€ from Italian Institute of Technology for the light source
- Brainpower will come from an international team consisting for the moment of :
 - Italy, US, France, Russia, UK
- Detailed project organization ongoing now. Should be ready in June 2011 at the latest

(Many areas where help is welcome. Time to join!)





SuperB detector will be built by a « classical » international collaboration

- The detector will reuse BABAR components and will cost an extra 50 M€
- INFN will cover on its own budget (Gruppo 1) around 50% of this cost
- ~25 M€ will therefore have to be found from international partners.
- Presently participation of : Italy, Canada, France, Germany, Poland, Russia, Spain, UK, US
- The collaboration is still open. Lots of things to do.
 Consider joining! First formal meeting May 28 in
 Elba.

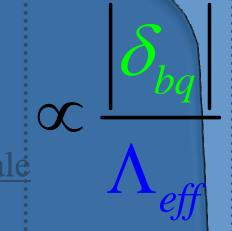


Present and future goals of Flavour Physics

It is a game of couplings and scales

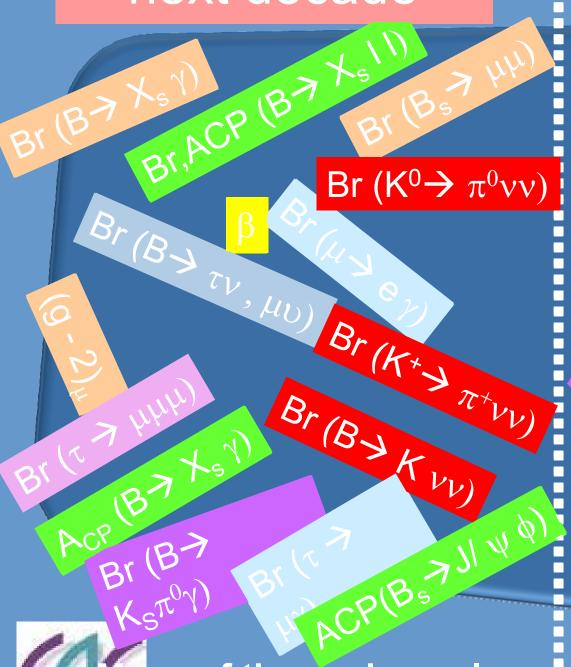
if NP particles are discovered at LHC we have to be able to study the <u>flavour structure</u> of the <u>NP</u> ("reconstructing" the NP Lagrangian) in addition, have the capability to explore NP scale the LHC reach

beyond



Coupling	PRECISION 20%	PRECISION 10%	PRECISION 1%
δ	today	Tomorrow	after tomorrow
		(2010-2015)	(>2015)
		(LHCb,MEG,NA62)	
Order 1	$\Lambda_{\rm eff} \sim 20 \ { m TeV}$	$\Lambda_{\rm eff} \sim 30 { m TeV}$	$\Lambda_{\rm eff} \sim 100 {\rm TeV}$
MFV	$\Lambda_{\rm eff}$ ~ 180 GeV	$\Lambda_{\rm eff} \sim 250~{ m GeV}$	$\Lambda_{\rm eff} \sim 800~{ m GeV}$

The actors in the next decade



Which NP will be ??

STICE TO THE STICE OF THE STICE NWFV (2-3) H+ high tanp 1 penglins any of these channels could be studied by SuperB

SuperB Golden channels

- To pay tribute to the very impressive success of LHCB, I just list channels that CAN'T be studied there:
 - Inclusive b→ sγ
 - B**→** Kνν
 - B **→**τν
 - $\Box \tau \rightarrow \mu \gamma$
- And many many more.....



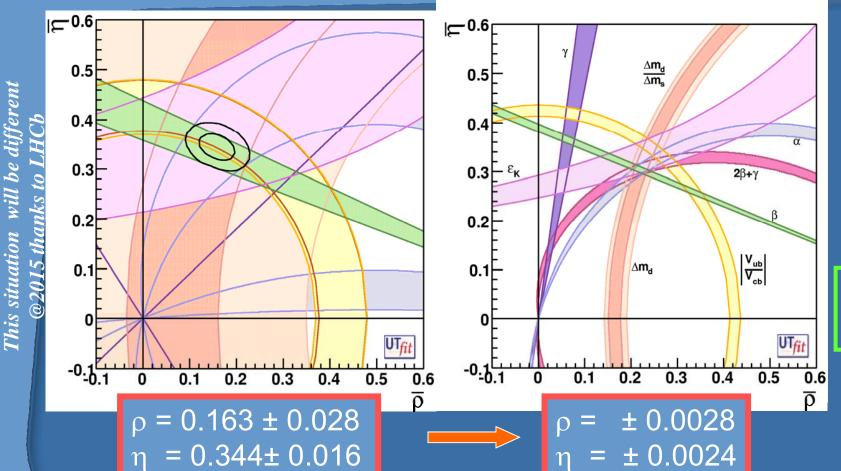


1

Determination of CKM parameters and New Physics



Future (SuperB) + Lattice improvements



players are:

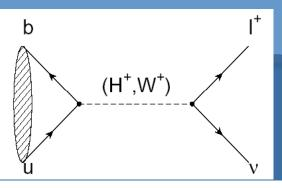
 $\gamma, \alpha, \beta..., V_{ub}$ and Lattice !

Improving CKM is crucial to look for NP



Important also in K physics: $K \rightarrow \pi \ v \ v$, CKM errors dominated the error budget

Leptonic decay B \rightarrow 1 v

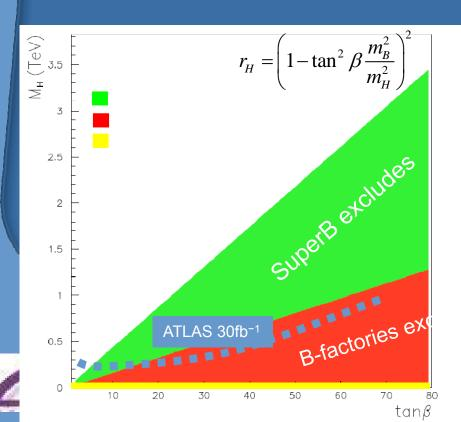


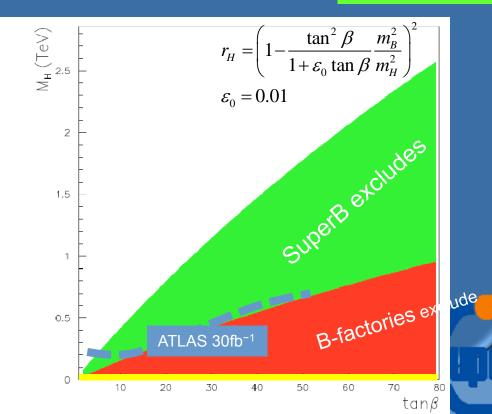
Observable	B Factories (2 ab^{-1})	SuperB
$\mathcal{B}(B o au u)$	20%	4%
$\mathcal{B}(B o \mu u)$	visible	5%
$\mathcal{B}(B o D au u)$	10%	2%

$$BR(B \to \tau \nu) = BR_{SM}(B \to \tau \nu) \left(1 - \frac{m_B^2}{M_H^2} tan^2 \beta \right)^2$$

SuperB -75ab⁻¹

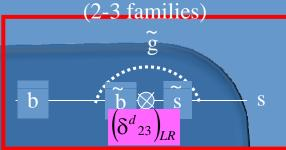
 M_{H} ~1.2-2.5 TeV for tan β ~30-60

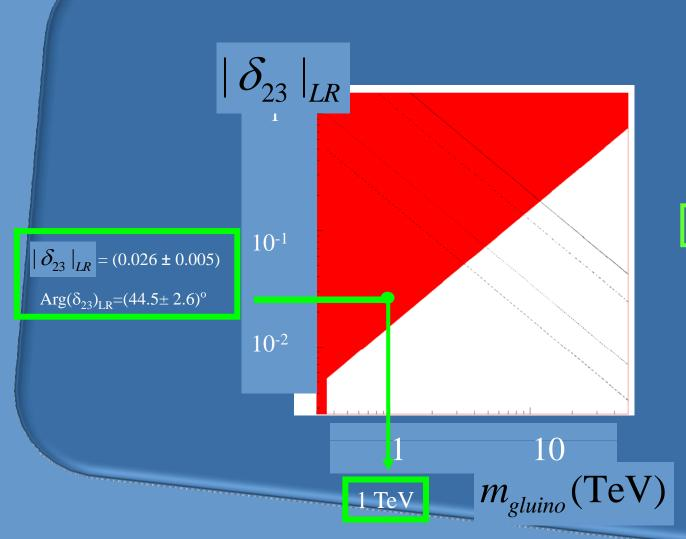




MSSM+generic soft SUSY breaking terms

New Physics contribution





Here the players are:

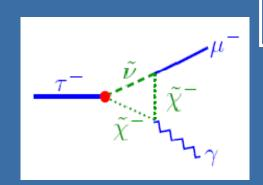
•(B
$$\rightarrow$$
X_s γ)
•(B \rightarrow X_s I⁺I⁻)
•A_{CP}(B \rightarrow X_s γ)



4

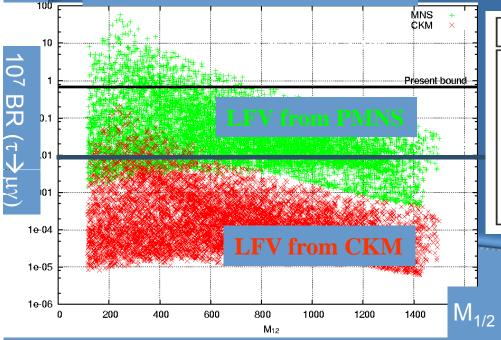
Lepton Flavour Violation in τ decays

Process	Sensitivity
${\cal B}(au o \mu\gamma)$	2×10^{-9}
$\mathcal{B}(au ightarrow e \gamma)$	2×10^{-9}
${\cal B}(au o\mu\mu\mu)$	2×10^{-10}
$\mathcal{B}(au o eee)$	2×10^{-10}
$\mathcal{B}(au o\mu\eta)$	4×10^{-10}
${\cal B}(au o e\eta)$	6×10^{-10}
${\cal B}(au o \ell K^0_s)$	2×10^{-10}



MEG sensitivity $\mu \rightarrow e \gamma \sim 10^{-13}$ Preliminary results < 1.5 10^{-11}

Masurements and origin of LFV



Discrimination between SUSY and LHT

ratio	LHT	MSSM (dipole)	MSSM (Higgs)
$\frac{\mathcal{B}(\tau^- \to e^- e^+ e^-)}{\mathcal{B}(\tau \to e\gamma)}$	0.42.3	$\sim 1\cdot 10^{-2}$	$\sim 1\cdot 10^{-2}$
$\frac{\mathcal{B}(\tau^- \to \mu^- \mu^+ \mu^-)}{\mathcal{B}(\tau \to \mu \gamma)}$	0.42.3	$\sim 2\cdot 10^{-3}$	0.060.1
$\frac{\mathcal{B}(\tau^- \to e^- \mu^+ \mu^-)}{\mathcal{B}(\tau \to e\gamma)}$	0.31.6	$\sim 2\cdot 10^{-3}$	0.02 0.04
$\frac{\mathcal{B}(\tau^- \to \mu^- e^+ e^-)}{\mathcal{B}(\tau \to \mu \gamma)}$	0.31.6	$\sim 1\cdot 10^{-2}$	$\sim 1\cdot 10^{-2}$
$\frac{\mathcal{B}(\tau^- \to e^- e^+ e^-)}{\mathcal{B}(\tau^- \to e^- \mu^+ \mu^-)}$	1.31.7	~ 5	0.30.5
$\frac{\mathcal{B}(\tau^- \to \mu^- \mu^+ \mu^-)}{\mathcal{B}(\tau^- \to \mu^- e^+ e^-)}$	1.21.6	~ 0.2	510

The ratio $\tau \rightarrow III / \tau \rightarrow \mu \gamma$ is not suppressed in LHT by $\alpha_{\rm e}$ as in MSSM

Lepton flavor violation (LFV)

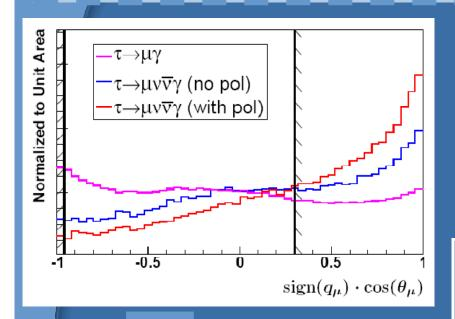
- Lepton flavor violation is unobservably small in the Standard Model
- Neutrino mixing proves that there is neutral LFV
- The next natural question is whether there is charged LFV?
- Will the neutrino pattern be repeated?
 - If so, then LFV will be largest in 3 2 transitions
 - Best bets: $\tau \rightarrow \mu \gamma, \tau \rightarrow \ell \ell \ell$
- Strong benefits of a polarized beam!





LFV analyses:

novel additional handle on backgrounds



τ anomalous moment (g-2)

The anomalous tau momentum influence both the **angular distribution** and the τ **polarization**. Measure the Re(F2) and Im(F2) of the (g-2) from factor

$$\Delta a_{\mu} = a_{\mu}^{
m exp} - a_{\mu}^{
m SM} pprox (3\pm1) imes 10^{-9}$$

$$\Delta a_{\tau}/\Delta a_{\mu} \sim m_{\tau}^2/m_{\mu}^2$$
.

NP effects Δa

 $\Delta a_{ au}$ ~ 10^{-6}

	Snowmass points predictions							
	1 a	1 b	2	3	4	5	exp. resolution	
$\Delta a_{\mu} \times 10^{-9}$	3.1	3.2	1.6	1.4	4.8	1.1		
$\Delta a_{\tau} \times 10^{-6}$	0.9	0.9	0.5	0.4	1.4	0.3	1	

without beam polarization, expected worse by factor \approx 10, and worse systematics

Polarisation is

- -an important issue for LFV
- -opens the possibility of measuring (g-2)
- -electroweak physics (neutral current)

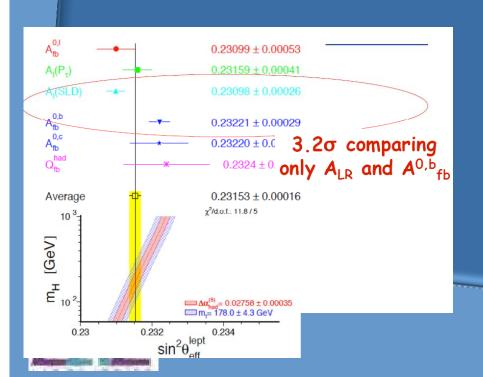




Electroweak physics at SuperB

- with polarized e^- beam can measure $\mu^+\mu^-$ LR rate asymmetry to 1.1% (SLD: 1.4%)
 - → beam polarization should be known to 0.5% (as in SLD)
 - \rightarrow sin² θ_W^{EFF} measurement up to ±0.00018 at Y(4x) (SLD: ±0.00026)
 - $\rightarrow \frac{A_{LR}(\text{muons})}{A_{LR}(bb)}$ \rightarrow precise μ/b weak NC coupling ratio where polarization uncertainties cancel
 - \rightarrow can investigate LEP A_{FB}^{bb} vs. SLD A_{LR} 3.2 σ discrepancy

at SuperB: γ-Z interference term dominates over pure Z-exchange



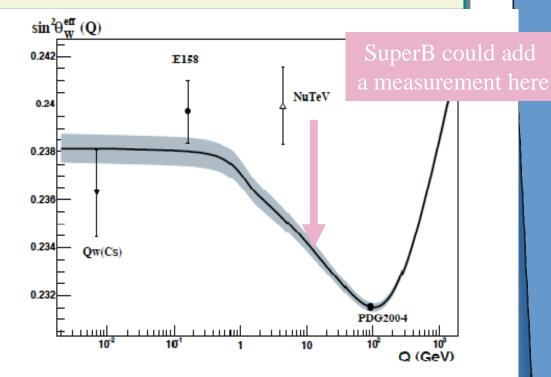


FIG. 2: Predicted variation [18] of $\sin^2 \theta_{W}^{\text{eff}}$ as a function of momentum transfer Q (solid line) and its estimated theoretical uncertainty (shaded area). Results of prior low energy experiments [6, 16] (closed triangle, shown at an arbitrarily higher Q) and [7] (open triangle) are overlaid together with the Z^0 pole value [16] (square) and this measurement (circle).

CP Violation in charm

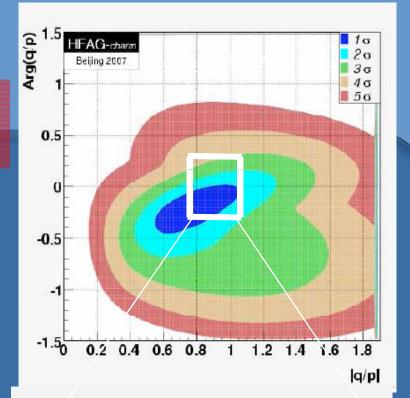
To be evaluated at LHCb

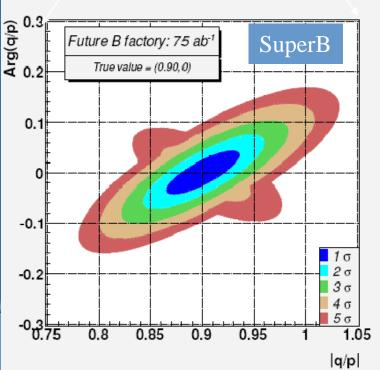
$$\varphi \sim \frac{2\eta A^2 \lambda^5}{\lambda} \sim O(10^{-3})$$
 CPV in negligi

CPV in D system negligible in SM

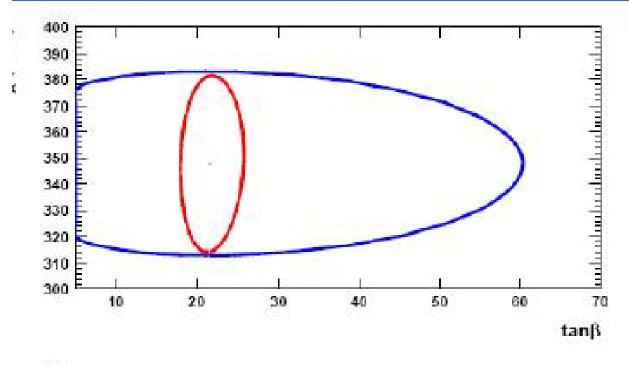
Mode	Observable	$\Upsilon(4S)$	$\psi(3770)$
		(75 ab^{-1})	(300 fb^{-1})
$D^0 \rightarrow K^+\pi^-$	x'^2	3×10^{-5}	
	y'	7×10^{-4}	
$D^0 \rightarrow K^+K^-$	y_{CP}	5×10^{-4}	
$D^0 \to K_S^0 \pi^+ \pi^-$	x	4.9×10^{-4}	
	y	3.5×10^{-4}	
	q/p	3×10^{-2}	
	ϕ	2°	
$\psi(3770) \rightarrow D^0 \overline{D}^0$	x^2		$(1-2) \times 10^{-5}$
	y	•	$(1\!-\!2)\times 10^{-3}$
	$\cos \delta$		(0.01 - 0.02)

CPV in D sector is a clear indication of New Physics!

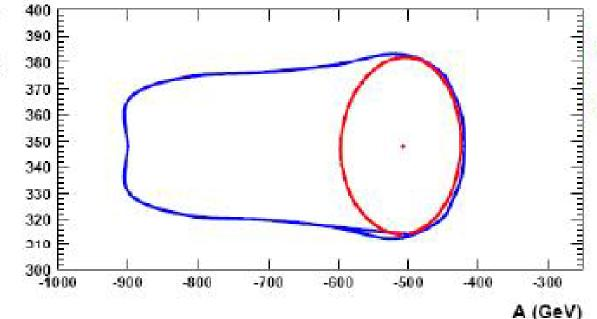




COMPLEMENTARY: LHC and Flavour with 75 ab-1



IF LHC DISCOVERS SUPERSYMMETRY



Red are LHC+EW constraints+SuperB

Blue is LHC alone

The machine requirements

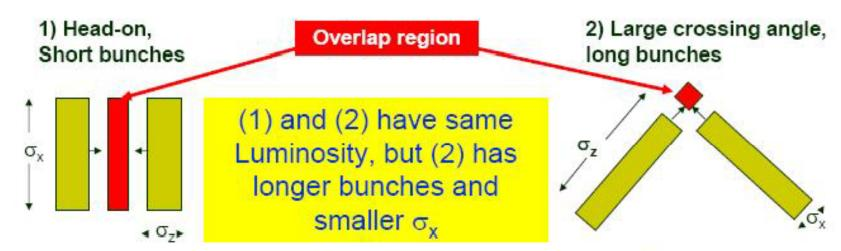
Accelerator Parameters Requirements from Physics

Parameter	Requirement	Comment
Luminosity (top-up mode)	≥1036 cm ⁻² s ⁻¹ @ Y(4S)	It can extend up to an ultimate peak luminosity of 4 1036 cm ⁻² s ⁻¹
Integrated luminosity	75 ab⁻¹	Based on a "New Snowmass Year" of 1.5 x 107 seconds (PEP-II experience-based)
CM energy range	τ threshold to Y (5S)	
Minimum boost	βγ = 0.28 (≈4x7 GeV)	1 cm beampipe radius. First measurement at 1.5 cm
e- Polarization	60-85%	Enables τ <i>CP</i> and <i>T</i> violation studies, measurement of τ g -2 and improves sensitivity to lepton flavor-violating decays.



Crab waist crossing, a superb idea by P. Raimondi (LNF)





With large crossing angle the x and z planes are swapped

Large Piwinski angle:

$$\Phi = tg(\theta)\sigma_z/\sigma_x$$

 $2\sigma_{z}/\theta$ $2\sigma_{z}/\theta$ $2\sigma_{z}/\theta$ $2\sigma_{z}/\theta$ $2\sigma_{z}/\theta$

y waist can be moved along z with a sextupole on both sides of IP at proper phase

"Crab Waist"



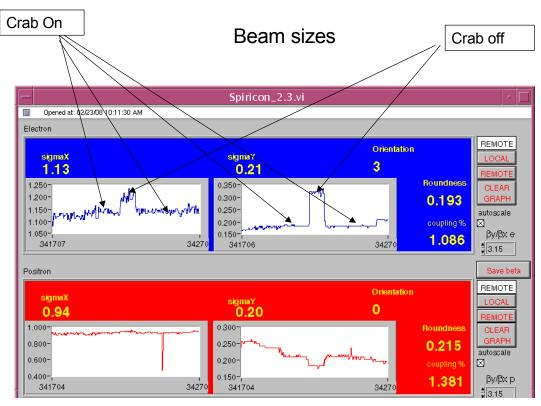
Crab waist for pedestrians

- In order to get very high lumi, need transverse beam size of nanometer scale
- To benefit from this, need effective sigma_z very small
- Extremely hard to do by conventionnal techniques
- Use long sigma-z at large angle
- This create vey large indesirable beam-beam effects
- Get rid of the beam-beam effects by predistorsion of the beams!!!

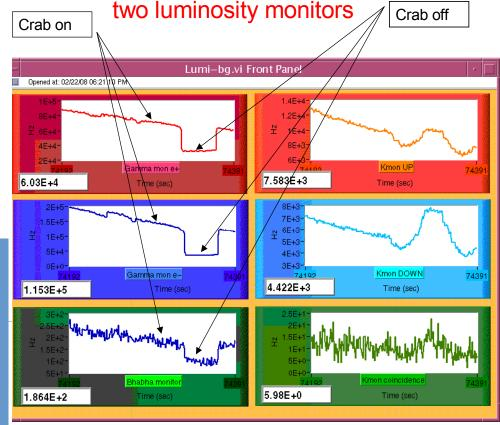




Crab Waist Works: First Experimental Evidence



A luminosity of 4.5 10**32 was achievd in DAPHNE, 3 times higher than before, and in good agreement with simulations!

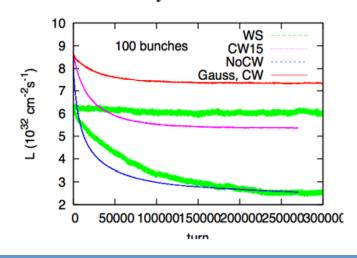


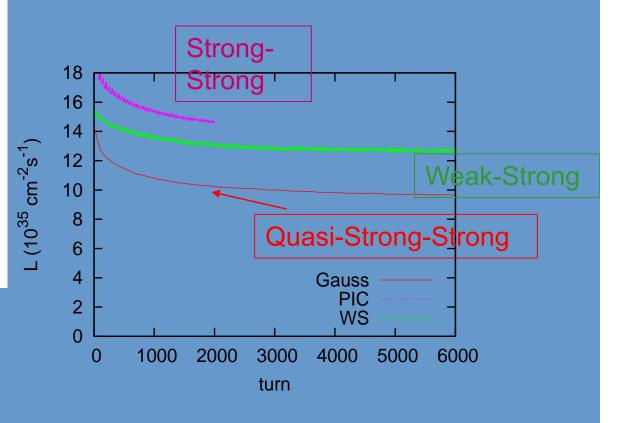


Simulations for SuperB

DAFNE

• Measured luminosity=4.5x10³² cm⁻²s⁻¹.



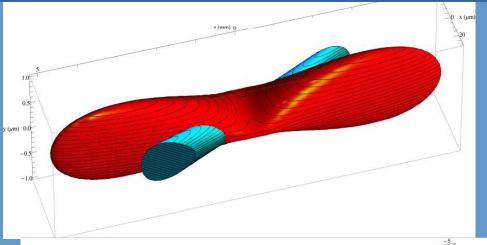


K. Ohmi

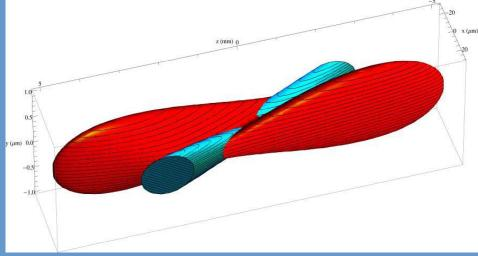


Beams distribution at IP

E. Paoloni



Without Crab-sextupoles



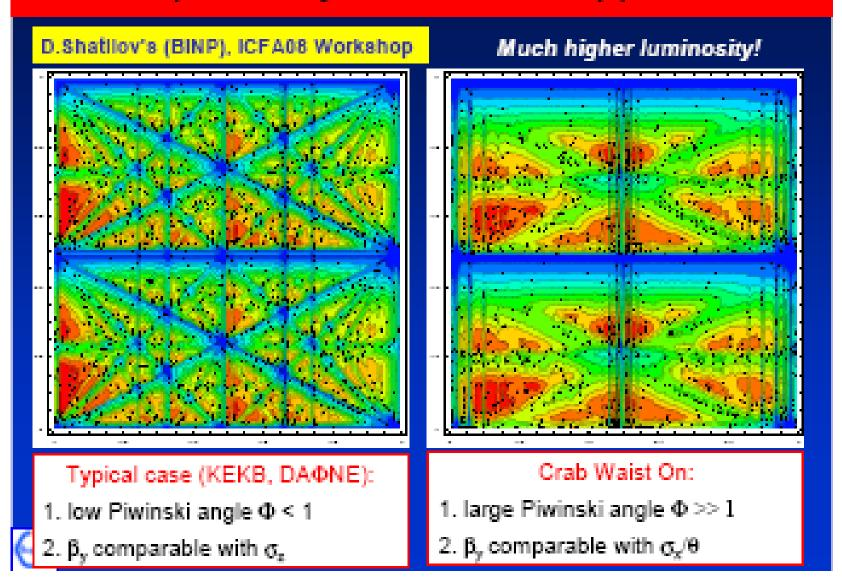
With Crab-sextupoles

All particles from both beams collide in the minimum β_y region, with a net luminosity gain





Example of x-y resonance suppression



Machine paprameters. Flexibility built in!

		Base		Low En		High Current		Tau/Charm (prelim.)	
Parameter	Units	HER (e+)	LER (e-)	HER (e+)	LER (e-)	HER (e+) LER (e-)			
LUMINOSITY	cm ⁻² s ⁻¹	1.00	E+36	1.00	E+36	1.00	E+36	1.00E+35	
Energy	GeV	6.7	4.18	6.7	4.18	6.7	4.18	2.58	1.61
Circumference	m	125	8.4	125	8.4	125	8.4	1258.4	
X-Angle (full)	mrad	6		6		6		66	
Piwinski angle	rad	22.88	18.60	32.36	26.30	14.43	11.74	8.80	7.15
β _x @ IP	cm	2.6	3.2		3.2		6.22	6.76	8.32
β _ν @ IP	cm	0.0253	0.0205	0.0179	0.0145	0.0292	0.0237	0.0658	0.0533
Coupling (full current)	%	0.25	0.25	0.25	0.25	0.5	0.5	0.25	0.25
e _x (without IBS)	nm	1.97	1.82	1.00	0.91	1.97	1.82	1.97	1.82
ε _x (with IBS)	nm	2.00	2.46	1.00	1.23	2.00	2.46	5.20	6.4
ε _y	pm	5	6.15	2.5	3.075	10	12.3	13	16
σ _x @ IP	μm	7.211	8.872	5.099	8.274	10.060	12.370	18.749	23.076
σ _y @ IP	μm	0.036	0.036	0.021	0.021	0.054	0.054	0.092	0.092
Σ_{x}	μm	11.4	133	8.0	85	15.944		29.732	
Σ_{y}	μm	0.0	50	0.0	30	0.076		0.131	
σ _L (O current)	mm	4.69	4.29	4.73	4.34	4.03	3.65	4.75	4.36
σ∟ (full current)	mm	5	5	5	5	4.4	4.4	5	5
Beam current	mA	1892	2447	1460	1888	3094	4000	1365	1766
Buckets distance	#	2		2				1	
lon gap	%	2			2	2		2	
RF frequency	Hz	4.761		4.76		4.761		4.76E+08	
Harmonic number		199		19		1998		1998	
Number of bunches		97		97		1956 4.15E+10 5.36E+10		1956	
N. Particle/bunch						0.0044			
Tune shift x		0.0021 0.0970	0.0033	0.0017 0.0891	0.0023	0.0044	0.0067 0.0687	0.0052 0.0909	0.0080 0.0910
Tune shift y	maga	13.4	20.3		20.3		20.3		
Long. damping time Energy Loss/turn	msec MeV	2.11	0.865		0.865		0.865	26.8 0.4	40.6 0.166
	dE/E	6.43E-04	7.34E-04		7.34E-04				7.34E-04
σ _E (full current)		5.00							
CM o _E	dE/E	4.23		5.00E-04 5.00E-04		5.26E-04			
Total lifetime	min			3.05 12		7.08 30			
Total RF Power	MW	17.	บด์	I (1Z.	12) (40	3.1	1

Tau/charm threshold running at 10³⁵

Baseline +
other 2 options:
•Lower y-emittance
•Higher currents
(twice bunches)

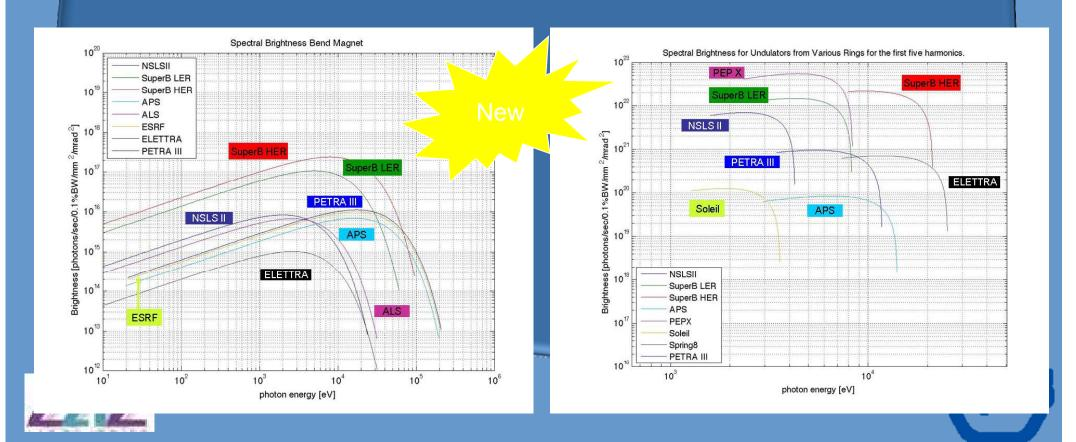
Baseline:

- •Higher emittance due to IBS
- •Asymmetric beam currents

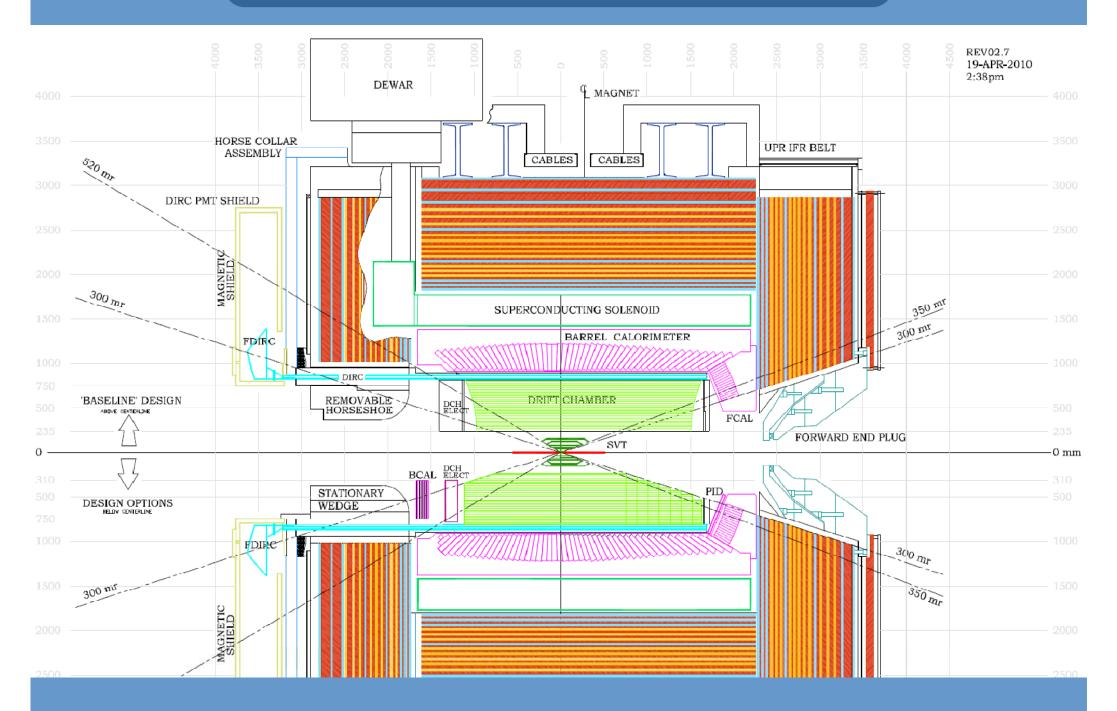
RF power includes SR and HOM

Synchrotron light properties @ SuperB

- Comparison of brightness and flux from bending magnets and undulators for different energies dedicated SL sources & SuperB HER and LER
- Synchrotron light properties from dipoles are competitive
- Assumed undulators characteristics as NSLS-II
- Light properties from undulators still better than most LS, slightly worst than PEP-X (last generation project)



SuperB Detector (with options)



SuperB Detector

- * Babar and Belle designs have proven to be very effective for B-Factory physics
 - * Follow the same ideas for SuperB detector
- * A SuperB detector is possible with today's technology. Main issues:
 - * Machine backgrounds larger
 - * Beam energy asymmetry smaller
 - * Strong interaction with machine design
- * Try to reuse parts of Babar as much as possible
 - * Quartz bars of the DIRC
 - * Barrel EMC CsI(Tl) crystal and mechanical structure
 - * Superconducting coil and flux return yoke.

- Moderate R&D and engineering required
 - Small beam pipe technology
 - Thin silicon pixel detector for first layer
 - Drift chamber CF mechanical structure, gas and cell size
 - Photon detection for DIRC quartz bars
 - Forward PID system (TOF or focusing RICH)
 - Forward calorimeter crystals (LSO)
 - Minos-style scintillator for Instrumented flux return
 - Electronics and trigger
 - Computing large data amount





Options under consideration

6	6 Layer SVT	LO Striplets @ 1.6cm if background is acceptable as default. MAPS Option. Retain 5 Layer outer detector.	
	SVT – DCH ransition radius	~> than 20 cm determined by beam Decision element cryostats to allow easy installation	on mid 2011
E	Backward EMC	Inexpensive Veto device bringing 8-10% sensitivity improvements for B→ ⟨ . Low momentum PID via TOF? Technical Issues?	
F	Forward PID	Physics gains about 5% in B→K(*){{. Somewhat larger gains for higher multiplicities Open technical options/interactions with EMC	
F	Absorber in IFR	Optimized layout. Plan to reuse yoke. Still need to resolve engineering questions.	

White Paper Budget

	D.,	مام	4	
DR	DU	uq	leι	

	EDIA	Labor	M&S	Rep.Val.
Item	mm	mm	kEuro	kEuro
Detector	3391	1873	40747	46471

		EDIA	Labor	M&S	Rep.Val.
WBS	Item	mm	mm	kEuro	kEuro
1	SuperB detector	4037	2422	52953	48922
1.0	Interaction region	21	12	860	0
1.1	Tracker (SVT + Strip + MAPS)	408	442	6444	0
1.2	DCH	165	139	3421	0
1.3	PID	116	236	5820	7138
1.4	EMC	219	360	12147	31574
1.5	IFR	37	184	1374	0
1.6	Magnet	93	59	3767	10210
1.7	Electronics	994	342	9234	0
1.8	Online System	912	24	2074	0
1.9	Installation and integration	353	624	7596	0
1.A	Project Management	720	0	216	0



R&D and Engineeering Summary

Sys	R&D	Engineering
SVT	Layer 0 thin pixels Low mass mechanical support	Silicon strip layers Readout architecture
DCH	High speed waveform digitizing Cluster counting	CF mechanical structure Gas speed, cell size
Barrel PID	Photon detection for quartz bars	Standoff box replacement
Forw PID	Time of flight option Focusing RICH option	Mechanical integration. Electronics
ЕМС	LYSO characterization Light detection, Other crystals Prototype Module Test	Readout electronics Forward EMC mechanical support
IFR	SiPM performance Prototype Module Test	Location of photo-detectors Absorber thickness definition
ETD	High speed data link Radiation hard devices	Trigger strategy Bhabha rejection

Backgrounds simulation

- Improvements of the SuperB Geant4 model
 - Better model of the SVT.
 - Latest IR design & lattice parameters
 - Beam pipe modeled up to the first dipole
 - ~12 m from the IP
 - Better beam pipe model at the IP
- Check of the correctness of the magnetic model
 - good agreement with independent beam simulations




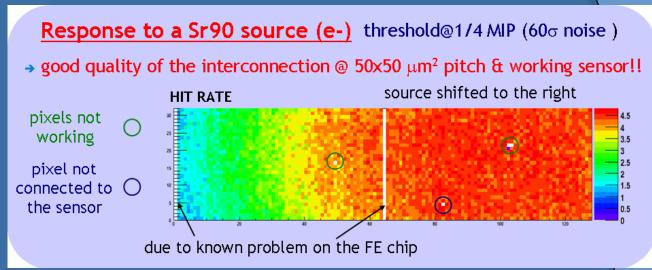


SVT Update: Main progress on pixel R&D

Hybrid Pixel

First results on Front-End chip bump-bonded to sensor matrix





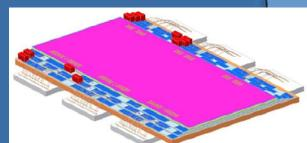
Prototype hybrid pixel module in preparation:

- Bump-bonding of 3 FE chips with sensor matrix
- Finalize Al bus design for prototype module



- With vertical integration (2 CMOS layers interconnected)
- New readout architecture (data push & triggered version implemented)
- Threshold tuning at pixel level





SVT Update: Main progress on pixel R&D

CMOS MAPS

• Radiation damage studies: charge collection after neutron irrad. up to $\sim 7 \times 10^{12} \text{n/cm}^2 \rightarrow \sim 3.5 \times 10^{12} \text{n/cm}^2/\text{yr}$ expected in Layer0

After a long delay first MAPS with vertical integration process (Chartered 130 nm) finally getting ready.

– 2D wafer delivered- 3D wafers due in Feb 2011

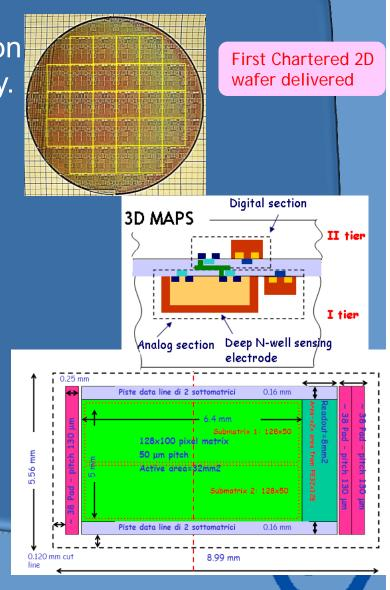
Vertically integrated MAPS for the II 3D run (June

2011) in preparation:

 Simulation of the new readout architecture ready (data push & <u>triggered version</u>)

- » Efficiency vs trigger latency studied
- Large matrix area (128x100 pixel): layout of the digital tier for matrix ready.

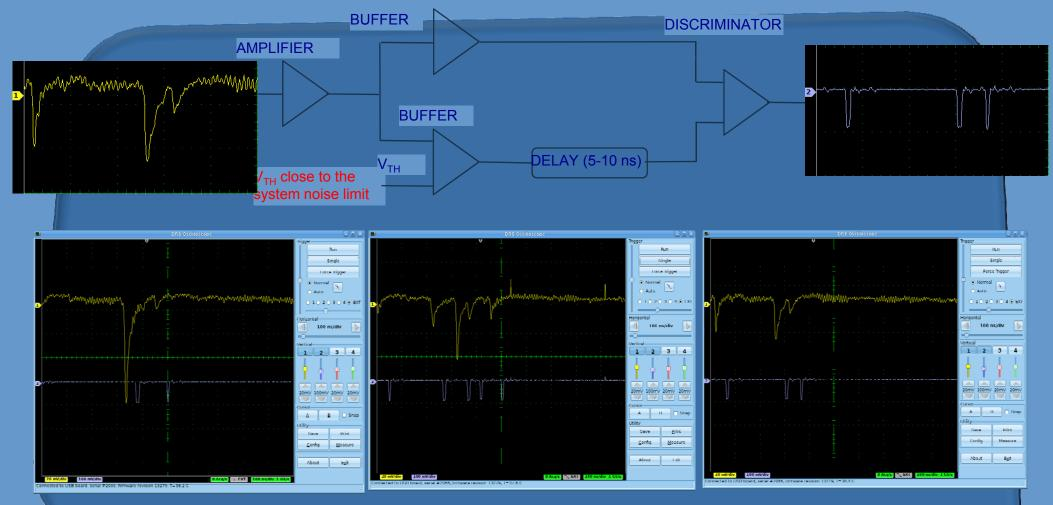
Getting organized for 2011 Testbeam





R&D on Cluster Counting

Local derivative method

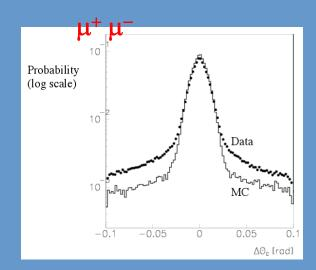


- First tests on 2.5m long, 24mm side square tube in He-CH₄ mixture
 - threshold and delay still to be optimized



Barrel PID

- FBLOCK [SLAC]
 - Raw block has been produced by Corning and is ready to be shipped.
 - Had to make a new quote request for the FBLOCK machining operation because a buyer made a silly mistake in the first round. The search has 10 companies involved.
- FDIRC prototype studies in CRT [SLAC]
 - FDIRC prototype is now being used to study Cherenkov ring resolution & its tails.
 - BaBar DIRC:



• Bar boxes removed from BaBar [SLAC + LAL + Saclay]


- And safely stored. Bars look good to visual inspection.
- Some PMT studies performed.

Matt is happy:



Forward PID

- FARICH [Novosibirsk]
 - Test beam in progress
- DIRC-like TOF [LAL-Orsay + SLAC]
 - Large data sample collected in CRT telescope.
 - Analysis in progress

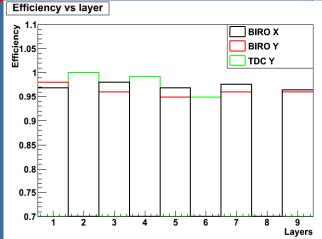


- A simple pixilated TOF using a LYSO crystal [SLAC]
 - Caltech provided a full size LYSO crystal. SLAC prepared a detector setup.
 - The prototype with **4x4 G-APD array** readout is now being tested in CRT.
 - More simple version with single 3mm x 3mm G-APD will be tested in January.
 - Data taking in progress.
- Electronics [LAL-Orsay]
- Ongoing work on ASICS and system sides
- Design of a 16 channel board
- \rightarrow One step further towards a demonstration that 10 ps precision can be achieved with 100+ channels

IFR Update

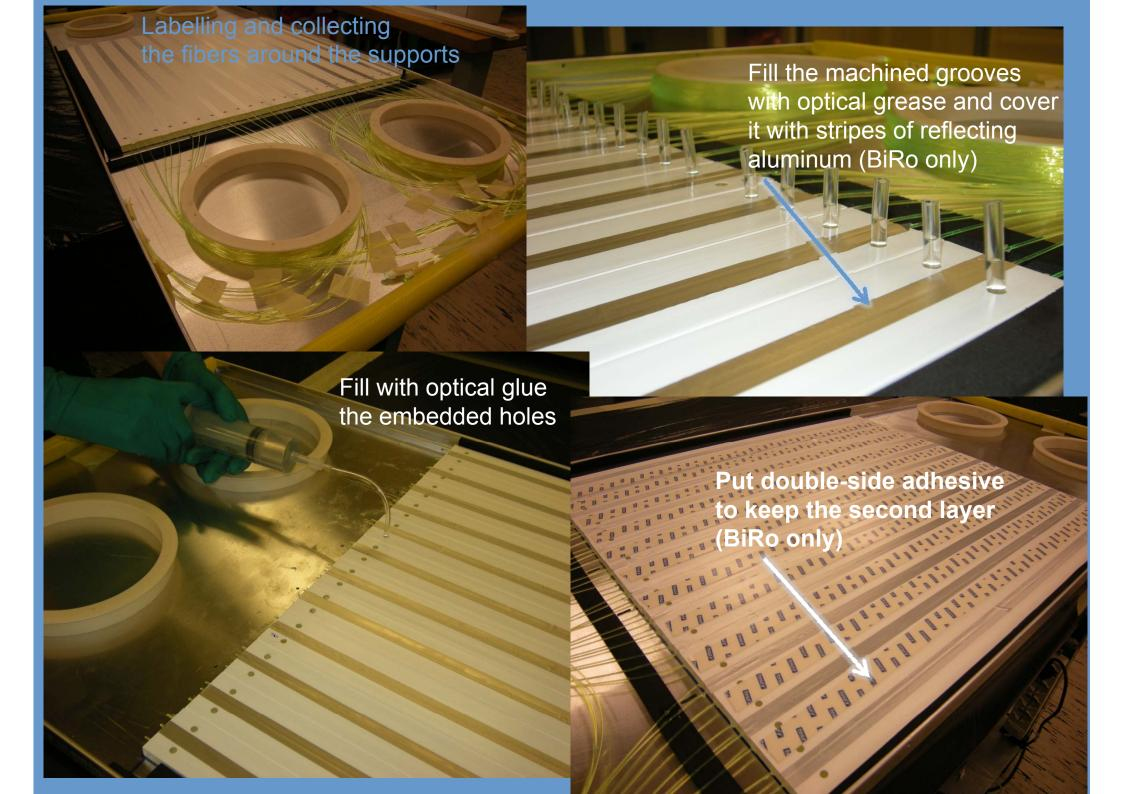
- All needed SiPM received and characterized
- Prototype completed, tested with cosmic and shipped to FNAL
- Prototype tested (1-7 Dec 2010) at Fermilab Meson Area
- 9 layer configuration tested with different readout schemes (5 BiRO layers and 4 TDC layers)

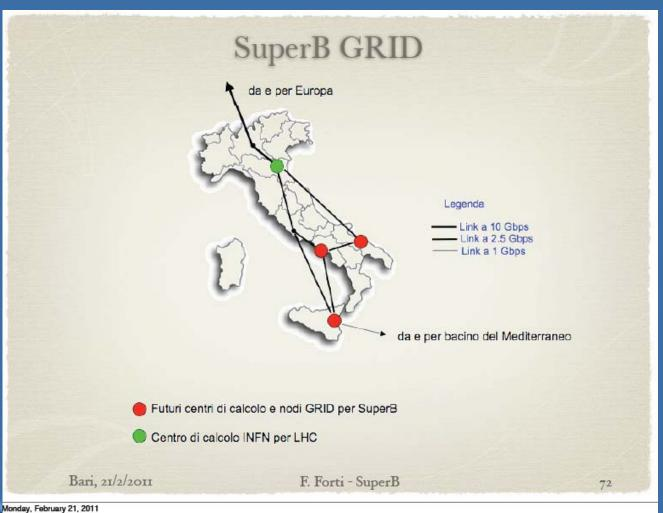


















Conclusions

- Flavor physics is a necessary complement of the LHC to unravel the detailed structure of the new physics soon to be discovered
- SuperB project has just been approved by the Italian Government! A major project in Europe at the national scale, since HERA
- A very ambitious and innovative machine, stateof-the art detector, and an aggressive planning
- First beams just in time for the XXXth Rencontres de Physique de la Vallée d'Aoste!



