

Agenzia nazionale per le nuove tecnologie, l'energia e lo sviluppo economico sostenibile



On-target neutron flux monitoring with Self Powered Neutron Detectors at n_TOF

Accelerator Physics PhD – Sapienza, Physics dept.

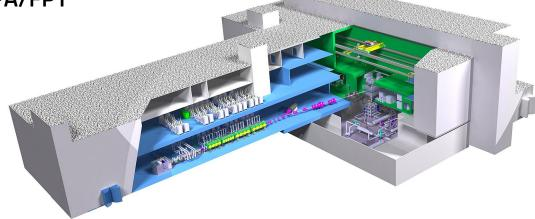
Salvatore Fiore ENEA Frascati and INFN Roma

Prologue: DONES Demo Oriented NEutron Source

In order to evaluate the damage to structural materials for the DEMO reactor, the next step to commercial fusion electricity after ITER, the **Roadmap to Fusion Energy** has foreseen a **dedicated accelerator based test facility: IFMIF-DONES**

Plasma-facing materials radiation hardness will be tested under realistic fusion irradiation conditions and validated to be used in the harsh conditions of a

fusion power plant. Goal: 15 DPA/FPY





DONES to be built in Granada

In 2018 the site **for the construction of DONES** has been chosen in Escuzar, 30 km from **Granada** (Spain)





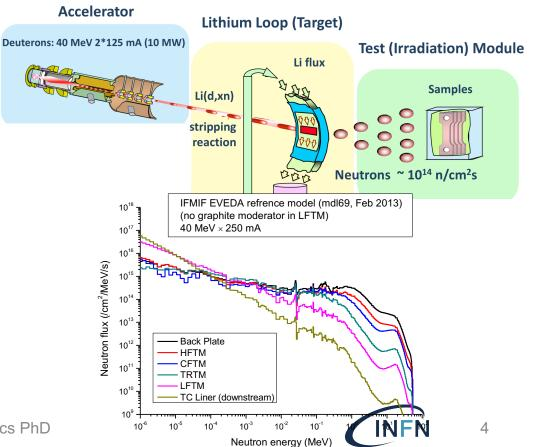


DONES: 10¹⁴ n/cm²s production by D-Li stripping

IFMIF-DONES is based on a 40 MeV, 125 mA in continuous wave mode (CW) deuteron accelerator (5 MW beam average power) hitting with a rectangular beam size (approx. 20 cm x 5 cm) a liquid Li screen target flowing at 15 m/s to dissipate the beam power

and generating a flux of **neutrons of 10**¹⁴ **cm**⁻² **s**⁻¹ with a broad peak at 14 MeV through stripping nuclear reactions, close to the expected conditions of fusion power plants.



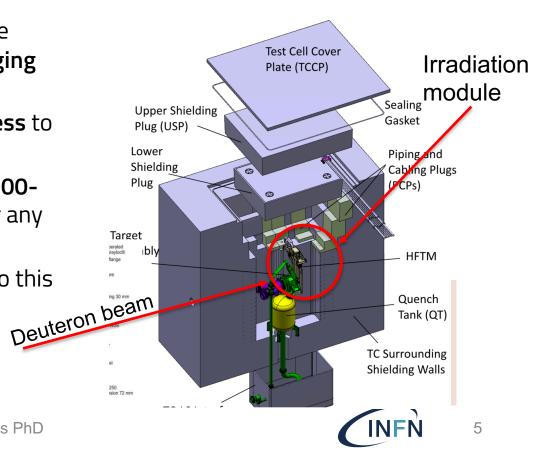


Neutron flux in the DONES Test Cell

Monitoring the neutron flux during the irradiation in the Test Cell is a **challenging** task:

- year-long irradiations with no access to the cell are foreseen
- 10¹⁴ n/cm²s on the samples with 200-400° C pose a seriuos challenge for any kind of detector

New detectors should be developed to this pourpose

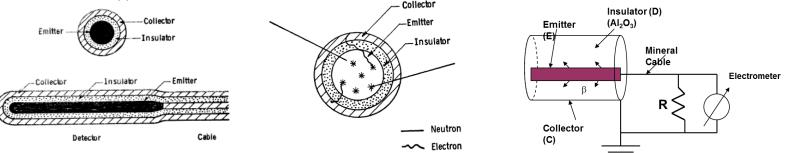




Self Powered Neutron Detectors for Fast Neutrons

Self Powered (Neutron) Detectors (SPNDs) are **rugged miniature** devices used for **fixed in-core reactor monitoring** both for safety purposes and neutron and gamma flux mapping. operate **without any bias voltage**

usually constructed in a **coaxial configuration** with a **central emitter characteristic of each device** type. The other electrode or metallic sheath is called collector and the two are separated by a coaxial insulator. Typical **diameter is 3mm**



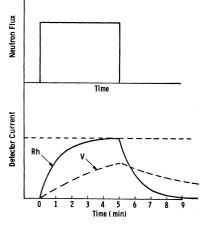
V, Co, Rh are common elements used as emitter in the thermal neutron SPNDs. Their sensitivity for fast neutron is rather low due to limited cross section of these elements. Alternative materials should be used to cover fast neutron energy range.





Contributions to signal formation

Different reactions can take place in the electrodes and the insulator, inducing a current through the emission of electrons



- (n,γ, β): the nuclei of the emitter are activated by a neutron capture and decay with β electron emission
 → delayed response to neutrons
- (n,γ) : photons from a radiative capture interact through Compton and photoelectric effect
 - \rightarrow prompt response to neutrons
 - (γ,e⁻): external photons interact through Compton and photoelectric effect

\rightarrow prompt response to photons

Note that electrons coming from the emitter that stop in the collector give a **positive** signal; electrons coming from the collector that stop in the emitter give a **negative** signal

 \rightarrow The net current is the algebraic sum of all the contributions

Working environment on DONES Target for the SPND:

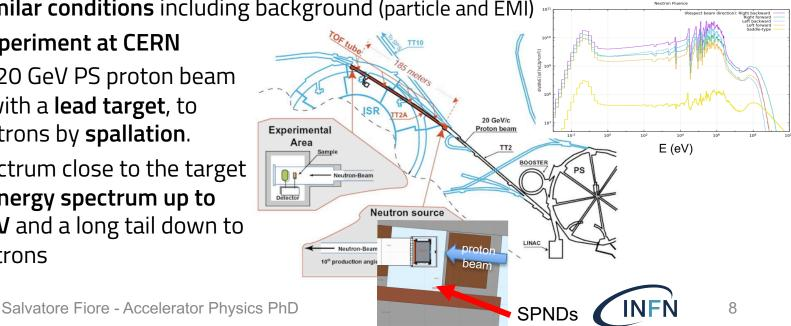
mixed neutron and gamma field, wide energy range neutron spectrum up to 40 MeV

Looked for a Particle accelerator facility with beam-on-target neutron production to face with similar conditions including background (particle and EMI)

The **nTOF experiment at CERN**

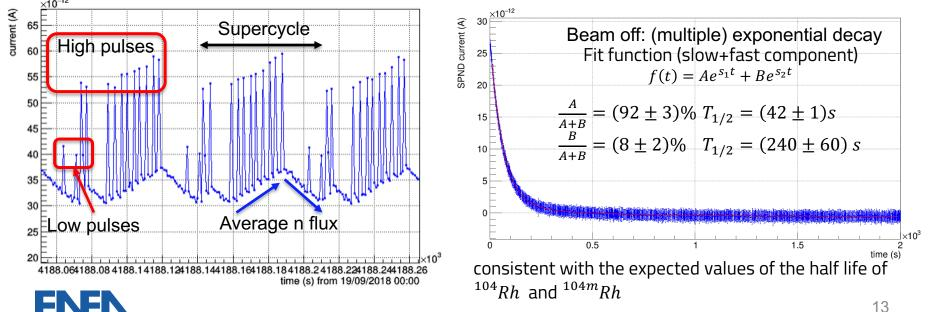
exploits the 20 GeV PS proton beam interaction with a lead target, to produce neutrons by **spallation**.

Neutron spectrum close to the target has a wide energy spectrum up to hundred MeV and a long tail down to thermal neutrons



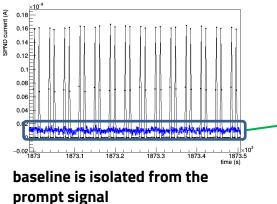
SPND signal on n_TOF target: a first experiment in 2018

- Proton bunches hit target every 1.2 s or multiple -> discrimination between prompt and delayed signal possible
- Rh SPND response has a sharp peak due to prompt target emission, proportional to pulse intensity, and a slow drift of the baseline due to neutron activation of the emitter



Rh SPND baseline signal linearity

The intensity of the baseline current of Rh SPND is proportional to the average proton current on target \rightarrow it's **proportional to the neutron flux** on the detector



profile plot is fit with gaussian function and central value is added to the linearity plot

profile plot

30

Entries

Mean

Std Dev

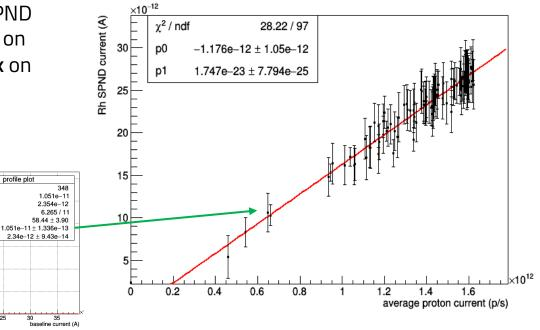
 χ^2 / ndf

Constan

Mean

Sigma

Consistent also with Warren analytical model which predicts 10⁻¹¹ A in this flux range



n_TOF target monitoring with SPND:

2018 Experiment at n_TOF with SPNDs has **successfully taken data across 50 days**

- ✓ SPND response tested under several operation conditions including variable neutron flux, flux interruptions from minutes to days, all in severe, real-life hadron accelerator EMI conditions. Average neutron flux of 10¹⁰ n/cm²s
- ✓ Very low noise considering detectors position and cable length
- ✓ Rh SPND delayed signal consistent with model and linear with average neutron flux
- ✓ Rh SPND decay time consistent with expected activation processes
- ✓ Rh SPND prompt signal also proportional to to prompt target emission





Future activities

The performances of the SPNDs and the experience of the first on-target experiment at nTOF and GELINA opened new scenarios:

- SPNDs will be installed in the new nTOF Target#3 assembly to monitor the secondary particle production during next 10 years operation
- **New tests of** SPND prototypes with different emitter materials are foreseen in research reactors and beam target facilities
- **Detailed signal generation Monte Carlo models** are needed to fully understand the response in such mixed fields: **comparisons and new development are foreseen**





PhD theses: possible activities

Within this project **several activities** could be argument for a **PhD thesis**:

- **Design of new SPNDs for n_TOF** target: dimensions and active materials
- Installation and commissioning of the new set of SPNDs on n_TOF target at CERN
- Development of **novel integrated radiation transport and electromagnetic model** for SPND signal formation

Experimental activities will be performed **within the n_TOF collaboration**: possibility to **participate in data taking at CERN** for **short and long term stays**, inclusion in the list of authors for **publications**.

For info or a (zoom) meeting : <u>salvatore.fiore@roma1.infn.it</u>





Thank you



salvatore.fiore@roma1.infn.it



