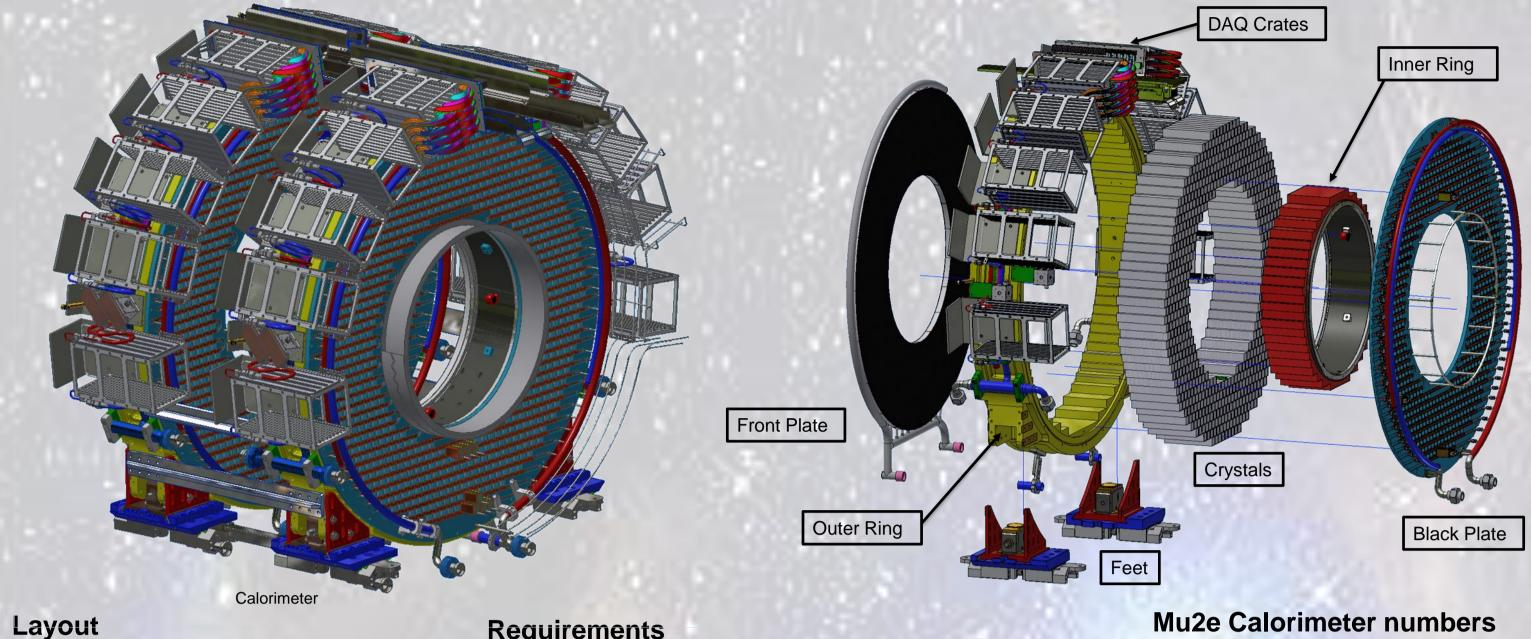
The Engineering of the Mu2e Calorimeter

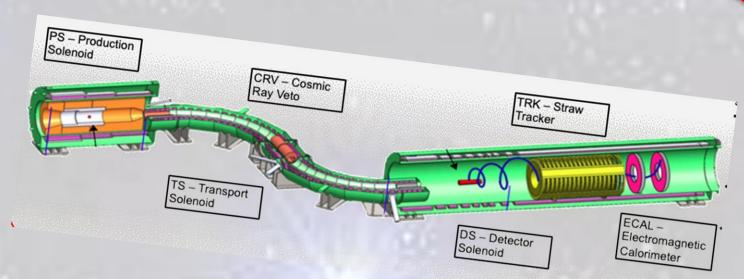
Alessandro Saputi on behalf of Mu2e Experiment INFN, Sezione di Ferrara, via Saragat 1 - 44122 Ferrara, Italy

Mu2e Electromagnetic Calorimeter

The Mu2e calorimeter is composed of two annular disks, each one filled with 674 pure CsI crystals. Each crystal is coupled to two custom 2x3 arrays of 6x6 mm² SiPMs.

The calorimeter requirements are to provide a large acceptance for 100 MeV electrons and resist to the 1 T magnetic field and to a harsh radiation environment.



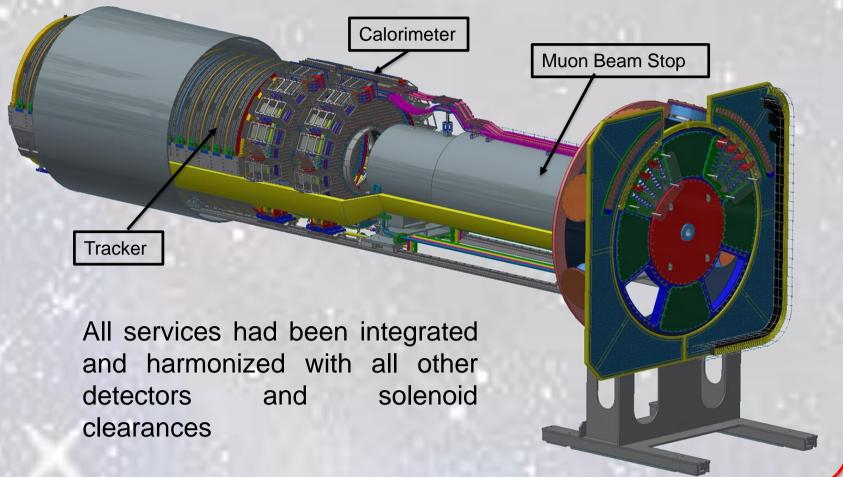


Fermilab

Mu2e

Mu2e is composed of a system of three superconducting solenoids:

- The Production Solenoid: the 8 GeV proton beam hits the tungsten target producing mostly pions
- The Transport Solenoid: filter the beam and select low momentum $(40 \text{ MeV/C}) \mu$ - beam
- The Detector Solenoid: muons are stopped in the AI Target, the Straw-tube tracker the calorimeter optimized to detect conversion electron. The entire region is surrounded by a cosmic ray veto (CRV)



2 Calorimeter Disks

INFN

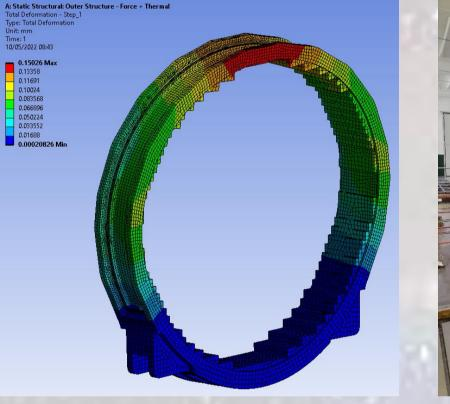
Istituto Nazionale

di Fisica Nucleare

- Total calorimeter length: 1300 mm
- Outer Diameter: 1820 mm
- Total weight: 3600 kg
- a time resolution better than 0.5 ns @ 100 MeV; an energy resolution O(10%) @ 100 MeV;
- a position resolution of 1 cm.
- 674 CSI crystals (each disk)
- 6066 cm2 active area (each disk)
- 1340 SiPM channels (each disk)
- 50 cooling lines •

Outer Ring


The Outer Ring is the main support structure of the calorimeter. It supports the crystals from outside.



Outer Ring **FEM** Analysis The Outer Ring is a monolithic C-profiled ring and it is machined from a block of aluminum EN AW 6082 T6 to achieve maximum stiffness (max def. 200 microns). FEM analysis shows that the maximum deformation is 150 microns.

Inner Ring

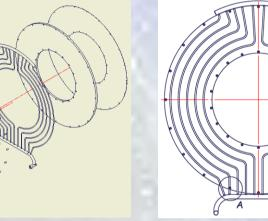
The crystals are supported by a ring from inside. It is made of a carbon fiber cylinder (to minimize the particle energy loss) stiffened by 2 aluminium rings and 3 supporting ribs. It provides also the reference of the crystals matrix.




Front & Back Plates

The Front Plate, made of carbon fiber honeycomb sandwich, hosts the calibration source (aluminum pipes). The source calibration system provides an absolute crystal-by-crystal calorimeter calibration on demand.






FP under construction **FP** Exploded view FP pipes layout The Back Plate, made of peek, hosts the readout electronics and the SiPM cooling system. SiPMs are thermalized down to -15 °C to minimize dark current and have stable signals.





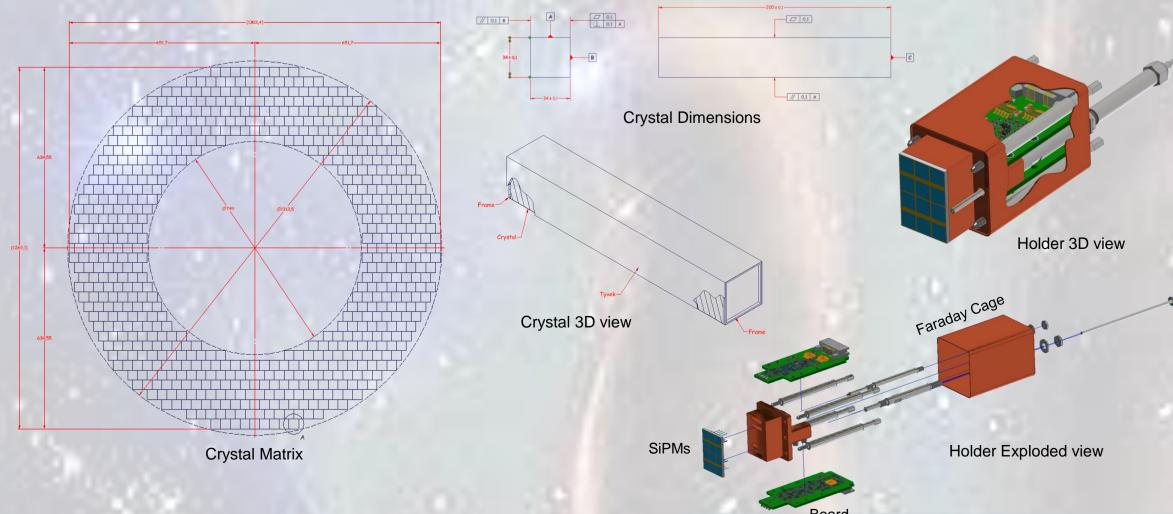
Back Plate under I







The 674 crystals are arranged in a staggered geometry. Each crystal is wrapped in Tyvek foil (150 um) to improve the light reflection and separated with Tedlar foil (50 um) to minimize the cross-talk.



Each dsik is equipped with 674 FEE modules (named holders).

The holders are composed by two SiPMs glued on a copper support, two electronics boards and a Faraday cage made of copper.


The holders are bolted to the Back Plate Cooling lines to remove the heat from the SiPM.


Foot Exploded vie

Each calorimeter disk is mounted on two feet that allow it to be aligned and slide on rails. The Master Foot can slide only in the rail direction, whereas the Subsidiary Foot can slide also in the direction orthogonal to the rail. This degree of freedom allows to compensate any straightness error of the rails and also the displacement due to the thermal contraction/expansion of the Outer Structure. The component named "Wedge" allows to adjust, with the accuracy of 0.1 mm, the position of the calorimeter along the vertical direction.

Now in progress

- Design and integration of the components within the envelope \checkmark
- Outer ring construction $\checkmark \rightarrow$ one disk is installed in FNAL clean room and one at LNF clean room for mechanics dry runs
- Back FEE plate construction *√*
- Front CF plate with source incorporated under assembly
- Inner CF ring construction 🔗
- 1340 holders have been assembled ∞
- Assembly at FNAL will start in June





ready to be installed

FEE fully assembled OR, BP and Crates ass.bly