MODELING LEPTON-NUCLEUS SCATTERING

Carlotta Giusti Università and INFN, Pavia

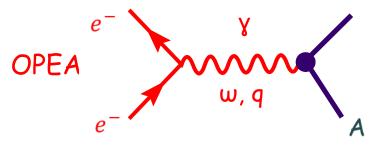




Women in Nuclear and Hadron Theoretical Physics: the last frontier WTPLF 2018, Genova 10-11 December 2018

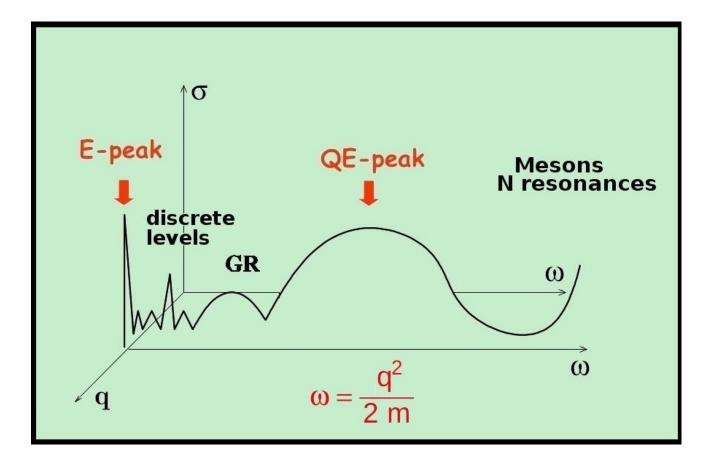
powerful tool to investigate nuclear structure and dynamicspredominantly EM interaction, QED, weak compared with nuclear int.

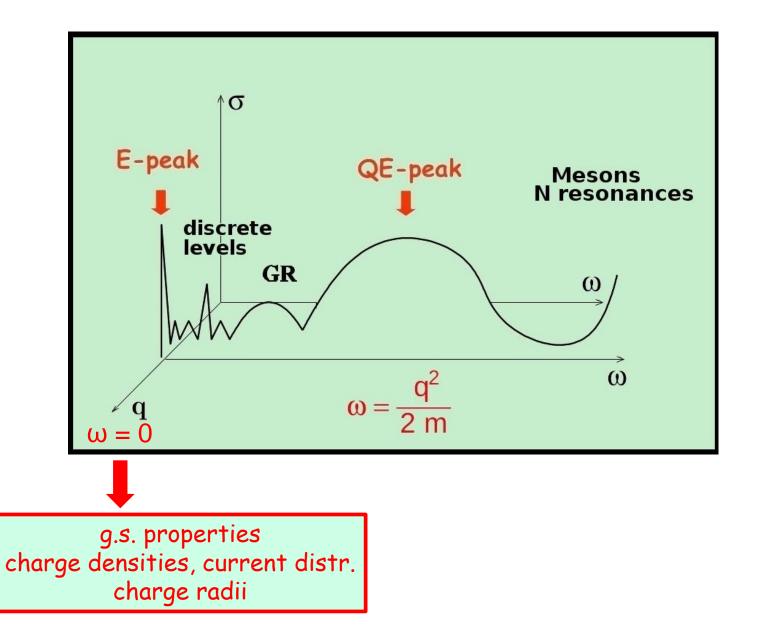
BA one-photon exchange approx

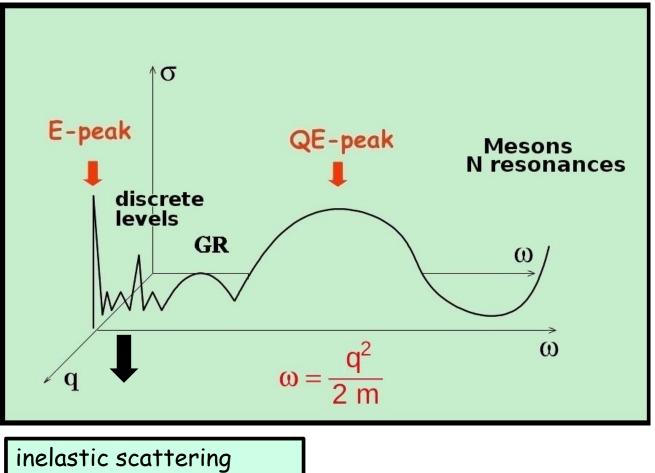


photon can explore the whole target volume

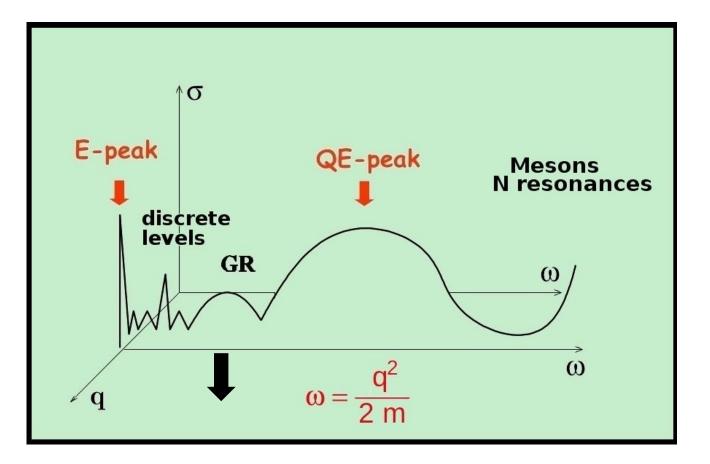
independently vary (w, q): it is possible to map the nuclear response as a function of its excitation energy with a spatial resolution that can be adjusted to the scale of the processes that need to be studied



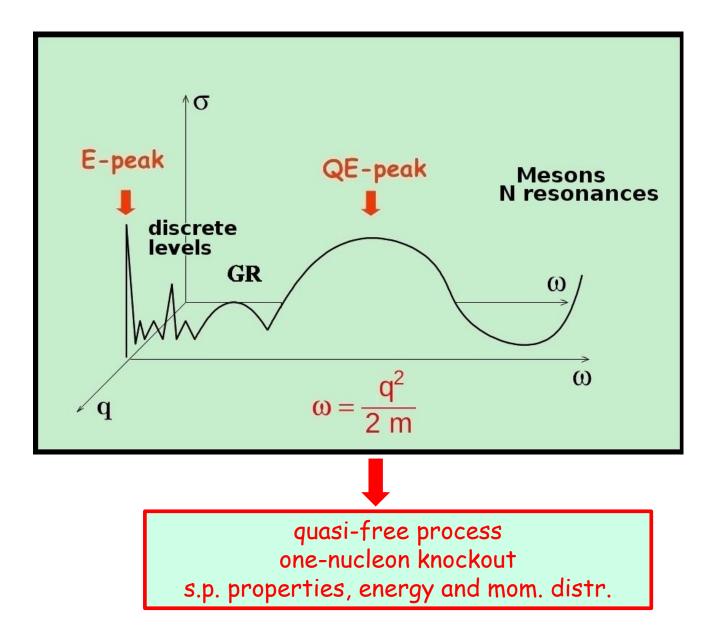


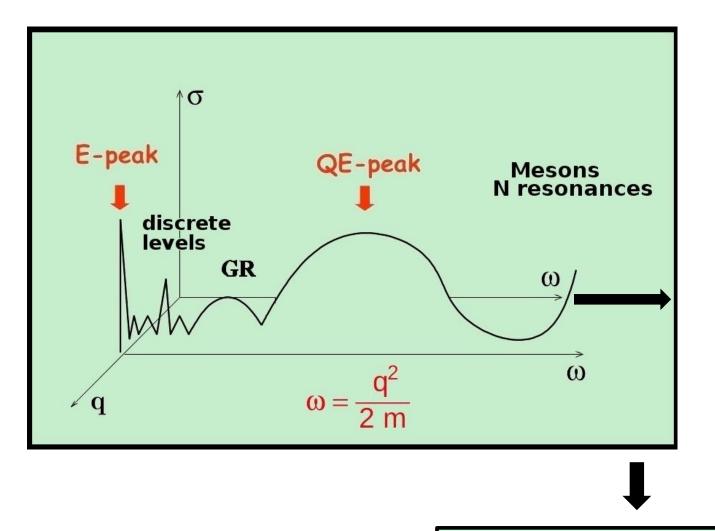


discrete excited states

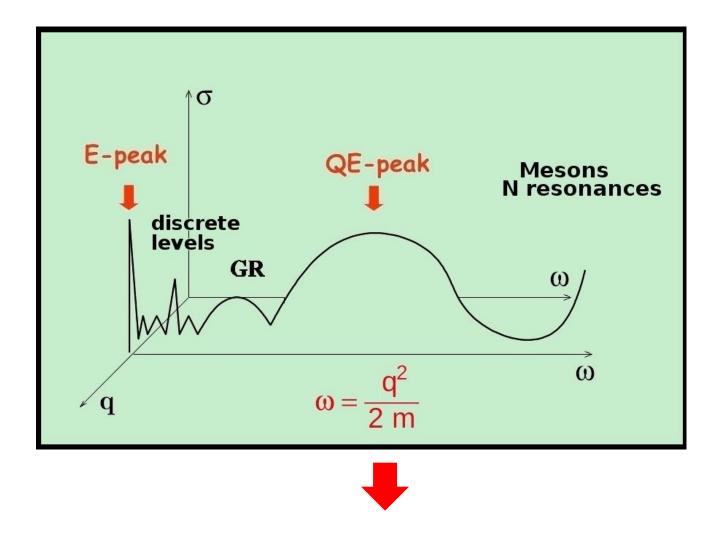


beyond particle emission threshold: GR collective excitations electric and magnetic giant multipole resonances



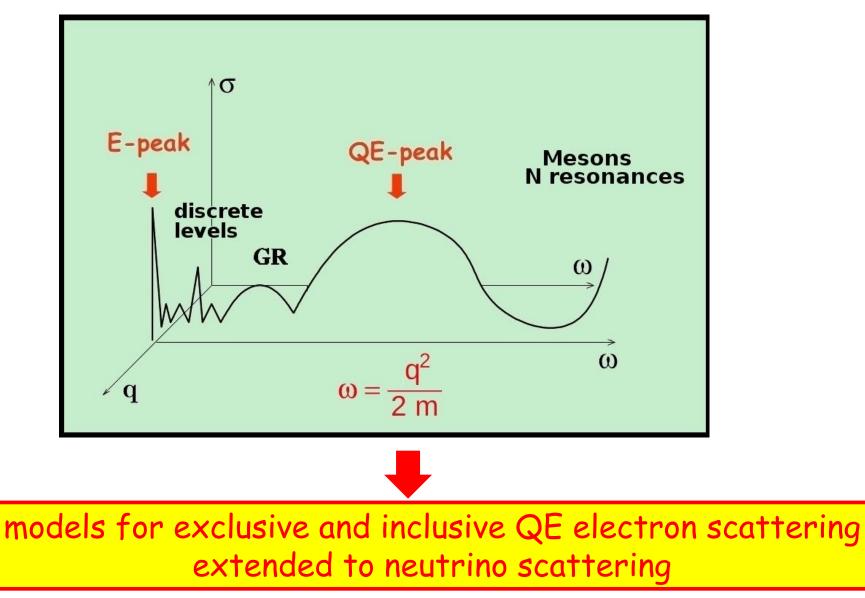


 Δ , N^* , nucleon resonances, mesons, deep inelastic scattering......



models for exclusive and inclusive QE electron scattering





•

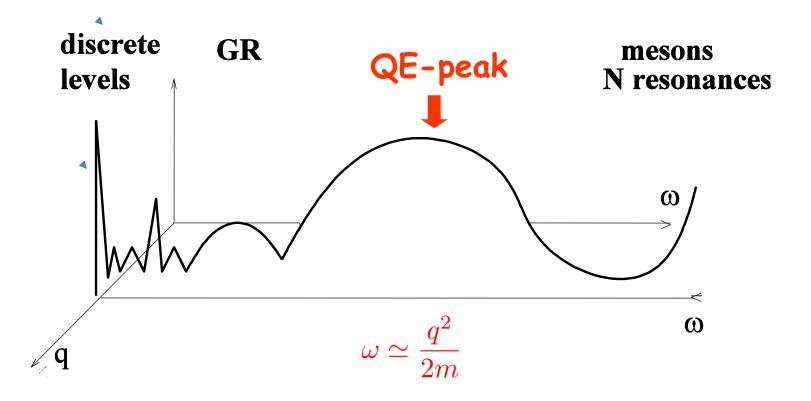
from e-nucleus to v-nucleus scattering

- extension of formalism straightforward
- in v experiments nuclei used as neutrino detectors, nuclear effects in v-nucleus interactions must be well under control: exploit work done for electron scattering
- electron scattering first necessary test of a nuclear model
- motivation for new dedicated electron scattering experiments
- exploit the selectivity of electron scattering to select suitable kinematics conditions where specific nuclear effects can be investigated

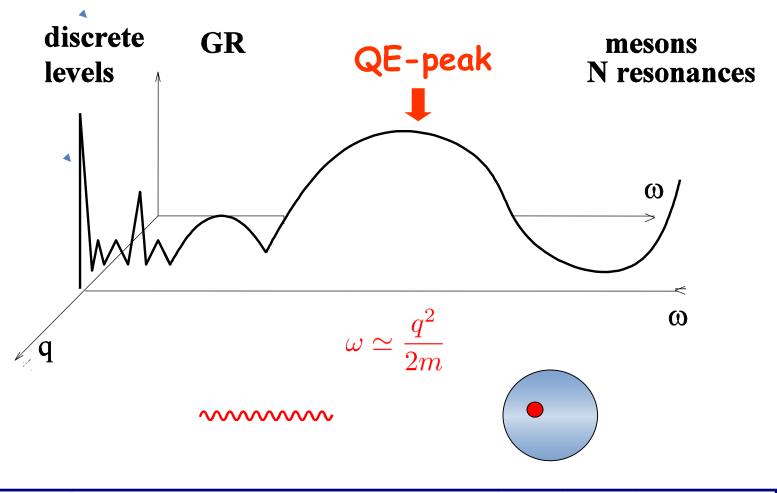
e-nucleus and v-nucleus scattering

- electron scattering :
 - beam energy known, ω and q determined
- neutrino scattering:
 - beam energy not known, ω and q not determined, flux averaged c.s. calculations over the energy range relevant for the neutrino flux, broader kinematic region, not only QE, different nuclear effects can be included and intertwined in exp. c.s.

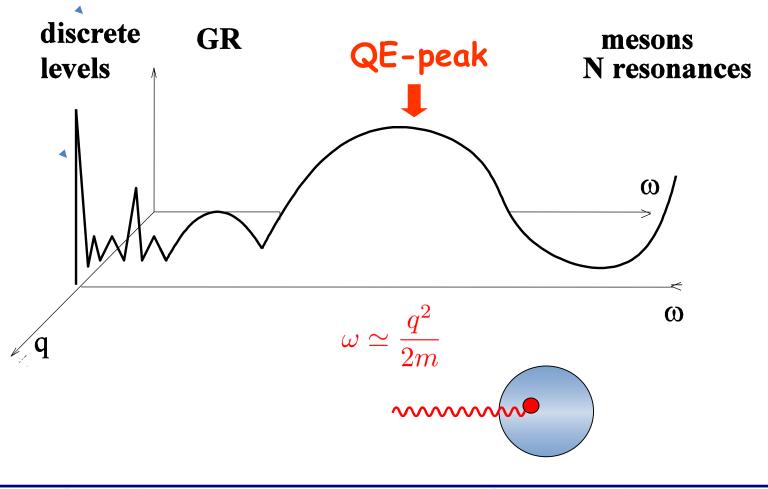
Electron scattering experiments in suitable kinematics to study specific nuclear effects



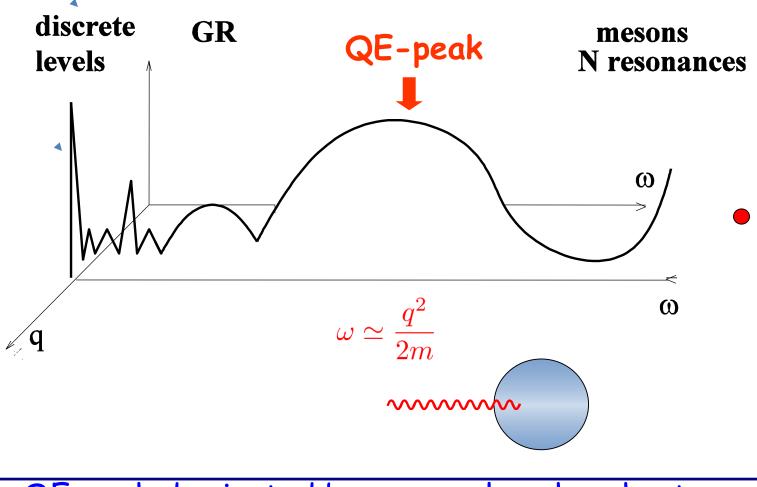
QE-peak dominated by one-nucleon knockout



QE-peak dominated by one-nucleon knockout




QE-peak dominated by one-nucleon knockout



QE-peak dominated by one-nucleon knockout









$$e + A \Longrightarrow e' + N + (A - 1)$$

1NKO

both e' and N detected (e,e'p) (A-1) discrete eigenstate exclusive (e,e'p) proton-hole states properties of bound protons s.p. aspects of nuclear structure validity and limitation of IPSM nuclear correlations

EXCLUSIVE







$$e + A \Longrightarrow e' + N + (A - 1)$$

1NKO

both e' and N detected (e,e'p) (A-1) discrete eigenstate exclusive (e,e'p) proton-hole states properties of bound protons s.p. aspects of nuclear structure validity and limitation of IPSM nuclear correlations

EXCLUSIVE

 $e + A \Longrightarrow e' + N + (A - 1)$

only e' detected

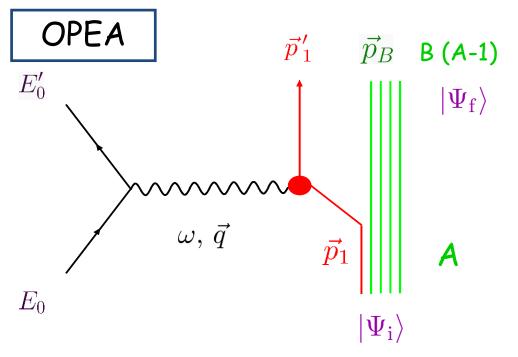
all final states included

discrete and continuum spectrum

less specific information more closely related to the dynamics of initial nuclear g.s.

width of QE peak direct measurement of average mom. of nucleons in nuclei, shape depends on the energy and momentum distribution of the bound nucleons

INCLUSIVE



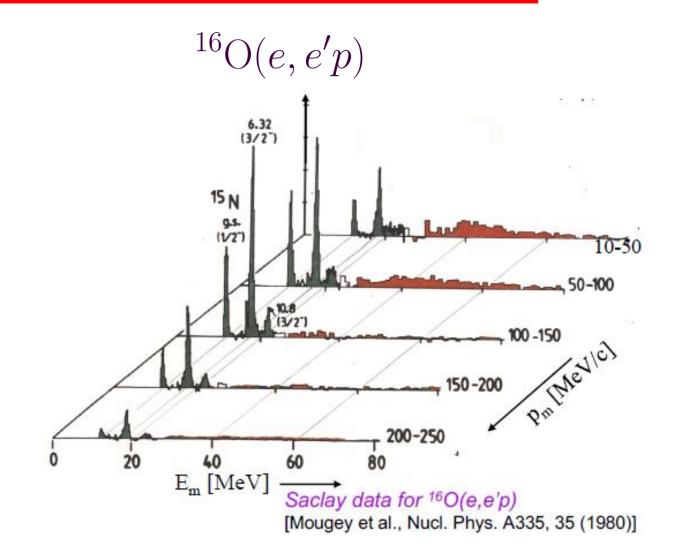


$$\begin{split} E_{\rm m} &= \omega - \frac{{p_1'}^2}{2m} - \frac{{p_B}^2}{2m(A-1)} = W_B^* - W_A \qquad \mbox{ n} \\ \vec{p}_{\rm m} &= \vec{q} - \vec{p'}_1 = -\vec{p}_1 = \vec{p}_B \qquad \mbox{ mis} \end{split}$$

missing energy

missing momentum

Experimental data: E_m and p_m distributions



Experimental data: E_m and p_m distributions

 $^{16}\mathrm{O}(e,e'p)$ 6.32 15 N g.s. 127 10-30 50-100 INEVICI 100 - 150 150-200 200-250 60 20 40 80 E_m [MeV] Saclay data for ¹⁶O(e,e'p) [Mougey et al., Nucl. Phys. A335, 35 (1980)]

For E_m corresponding to a peak we assume that the residual nucleus is in a discrete eigenstate



ONE-HOLE SPECTRAL FUNCTION

$S(\vec{p_{1}}, \vec{p_{1}}; E_{m}) = \langle \Psi_{i} | a_{\vec{p_{1}}}^{+} \delta(E_{m} - H) a_{\vec{p_{1}}} | \Psi_{i} \rangle$



joint probability of removing from the target a nucleon p_1 leaving the residual nucleus in a state with energy $E_{\rm m}$



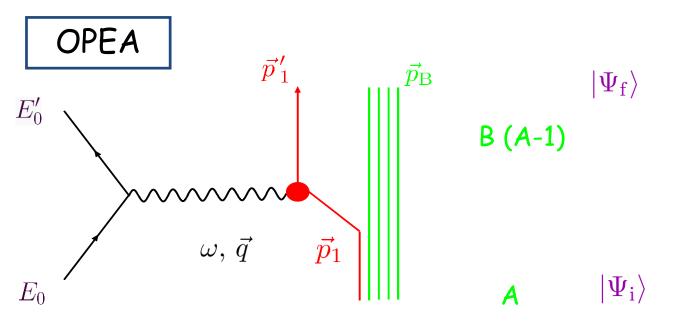
 $\vec{p}_1 = \vec{\bar{p}}_1$

ONE-HOLE SPECTRAL FUNCTION

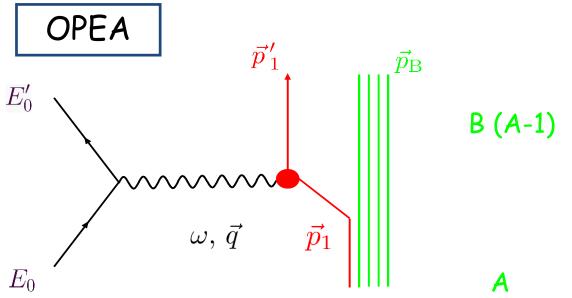
 $S(\vec{p_1}, \vec{p_1}; E_m) = \langle \Psi_i | a_{\vec{p_1}}^+ \delta(E_m - H) a_{\vec{p_1}} | \Psi_i \rangle$

joint probability of removing from the target a nucleon p_1 leaving the residual nucleus in a state with energy E_{m}

$$\begin{split} \int S(\vec{p_1}, \vec{p_1}; E_m) dE_m &= \rho(\vec{p_1}, \vec{p_1}) & \text{inclusive reaction : one-body density} \\ \vec{p_1} &= \vec{p_1} & \longrightarrow & \rho(\vec{p_1}, \vec{p_1}) = F(\vec{p_1}) \\ \hline \text{MOMENTUM DISTRIBUTION} \\ F(\vec{p_1}) &= \int |\Psi_i(\vec{p_1}, \vec{p_2}, ..., \vec{p_A}|^2 d\vec{p_2}...d\vec{p_A}) & \text{probability of finding in the target} \\ a \text{ nucleon with momentum } p_1 \end{split}$$



 $\sigma = K L^{\mu\nu} W_{\mu\nu}$

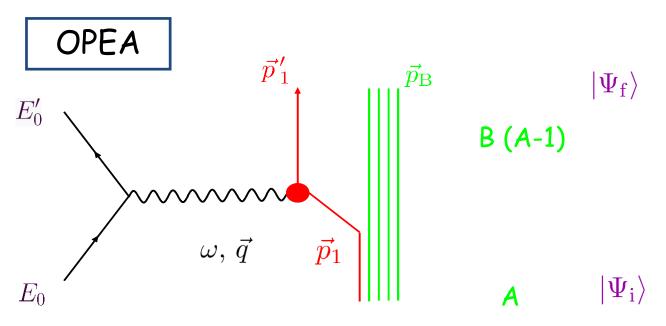


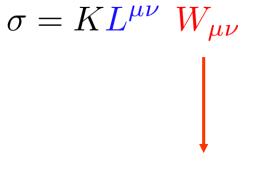
$$|\Psi_{
m i}
angle$$

 $|\Psi_{
m f}
angle$

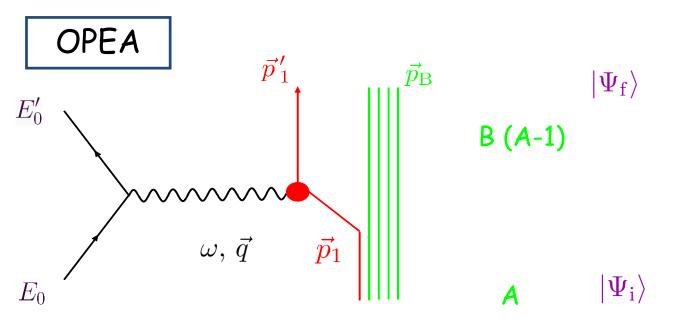
$$\sigma = KL^{\mu\nu} W_{\mu\nu}$$

lepton tensor



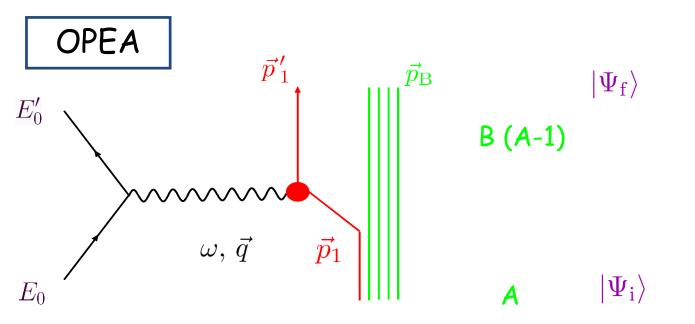


hadron tensor



 $\sigma = KL^{\mu\nu} W_{\mu\nu}$ hadron tensor $W^{\mu\nu} = \overline{\sum_{i,f}} J^{\mu}(\vec{q}) J^{\nu*}(\vec{q}) \delta(E_{i} - E_{f})$

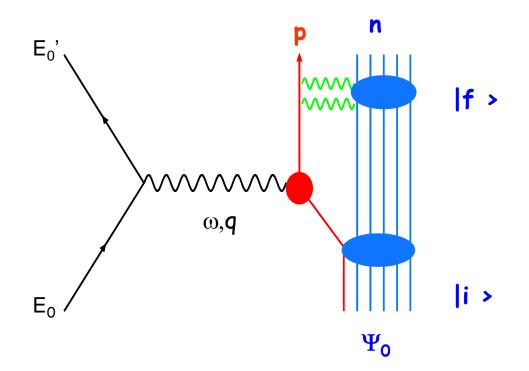
$$J^{\mu}(\vec{q}) = \int e^{i\vec{q}\cdot\vec{r}} \langle \Psi_{f} \mid \hat{J}^{\mu}(\vec{r}) \mid \Psi_{i} \rangle d\vec{r}$$



 $\sigma = KL^{\mu\nu} W_{\mu\nu}$ hadron tensor $W^{\mu\nu} = \overline{\sum_{i,f}} J^{\mu}(\vec{q}) J^{\nu*}(\vec{q}) \delta(E_{i} - E_{f})$ $J^{\mu}(\vec{q}) = \int e^{i\vec{q}\cdot\vec{r}} \Psi_{f} | \hat{J}^{\mu}(\vec{r}) | \Psi_{i} d\vec{r}$

(e,e'p)

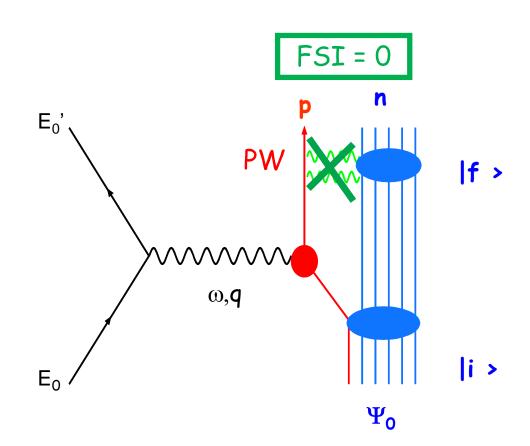
- exclusive reaction n
- DKO mechanism: the probe interacts through a one-body current with one nucleon which is then emitted the remaining nucleons are spectators
- impulse approximation IA

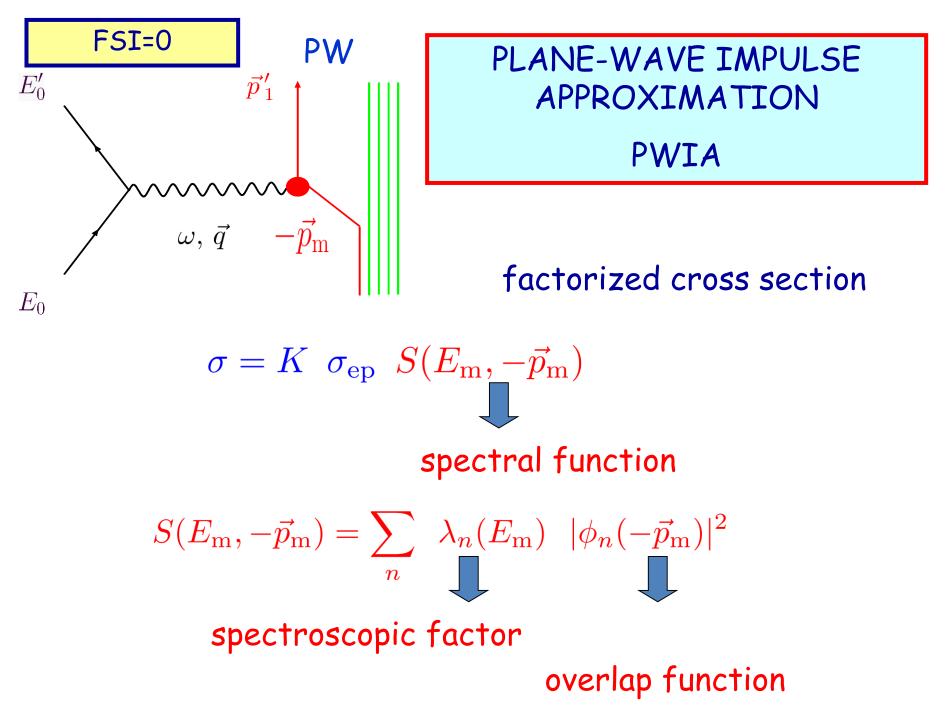


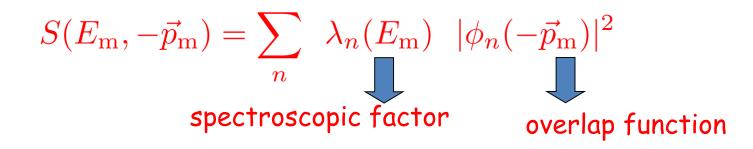
(e,e'p)

- exclusive reaction n
- DKO mechanism: the probe interacts through a one-body current with one nucleon which is then emitted the remaining nucleons are spectators

impulse approximation IA







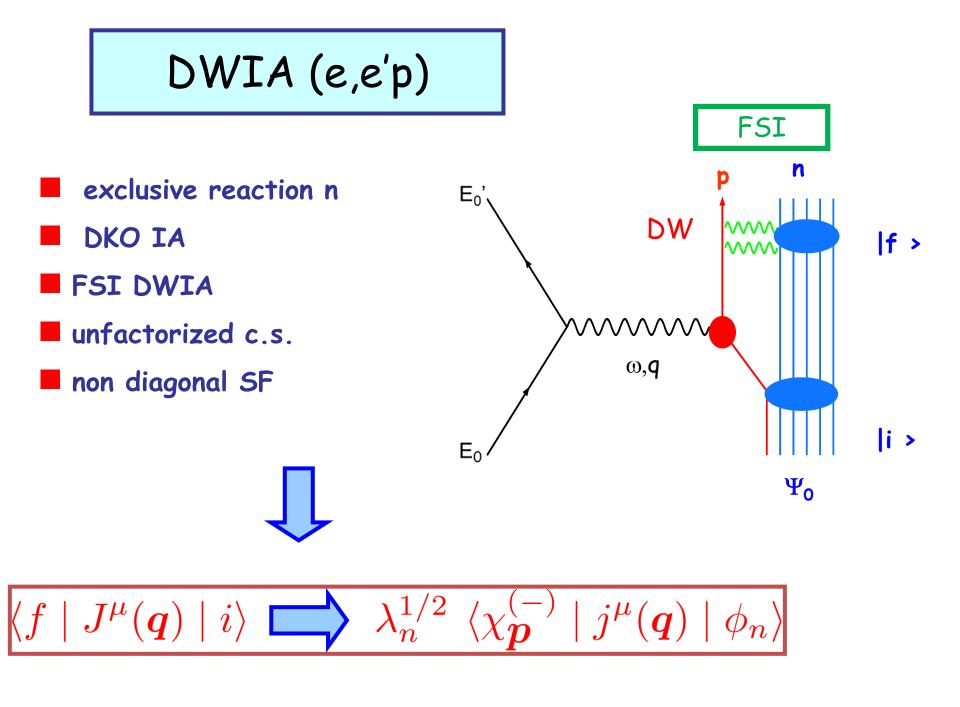
For each E_m the mom. dependence of the SF is given by the mom. distr. of the quasi-hole states n produced in the target nucleus at that energy and described by the normalized OF

The norm of the OF, the spectroscopic factor gives the probability that n is a pure hole state in the target.

IPSM

 ϕ_n s.p. SM state λ_n 1 occupied SM states 0 empty SM states

There are correlations and the strength of the quasi-hole state is fragmented over a set of s.p. states $0 \le \lambda_n \le 1$



Direct knockout DWIA (e,e'p)

$$\lambda_n^{1/2} \langle \chi^{(-)} \mid j^{\mu} \mid \phi_n \rangle$$

- j^µ one-body nuclear current
- $\chi^{(-)}$ s.p. scattering w.f. $H^+(\omega + E_m)$
- ϕ_n s.p. bound state overlap function $H(-E_m)$
- \bullet λ_n spectroscopic factor
- $\ensuremath{\textcircled{}^{(-)}}$ and $\ensuremath{\varphi}$ consistently derived as eigenfunctions of a Feshbach optical model Hamiltonian

DWIA-RDWIA calculations

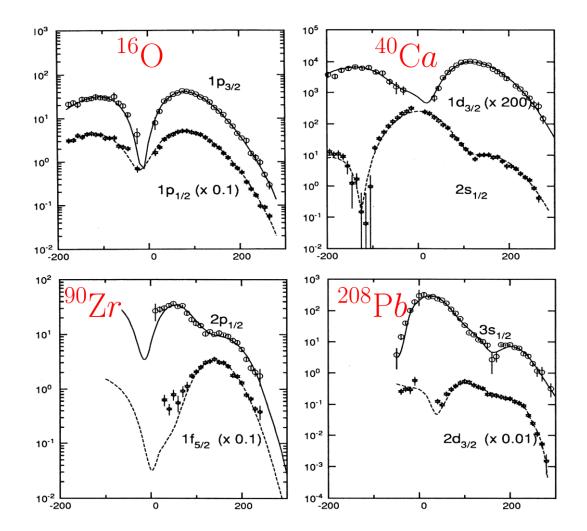
- phenomenological ingredients usually adopted
- $\stackrel{\label{eq:constraint}}{=} \chi^{(-)}$ phenomenological optical potential
- $\stackrel{\text{\tiny $\#$}}{=} \phi_n$ phenomenological s.p. wave functions WS, HF MF (some calculations including correlations are available)
- nonrelativistic (DWIA) relativistic (RDWIA) ingredients
- $\stackrel{\text{\tiny $\rlap{$\stackrel{\atop}{$}$}}{}}{} \lambda_n$ extracted in comparison with data: reduction factor applied to the calculated c.s. to reproduce the magnitude of the experimental c.s.

DWIA-RDWIA calculations

- phenomenological ingredients usually adopted
- $\stackrel{\label{eq:constraint}}{=} \chi^{(-)}$ phenomenological optical potential
- $\Rightarrow \phi_n$ phenomenological s.p. wave functions WS, HF MF (some calculations including correlations are available)
- nonrelativistic (DWIA) relativistic (RDWIA) ingredients
- λ_n extracted in comparison with data: reduction factor applied to the calculated c.s. to reproduce the magnitude of the experimental c.s.

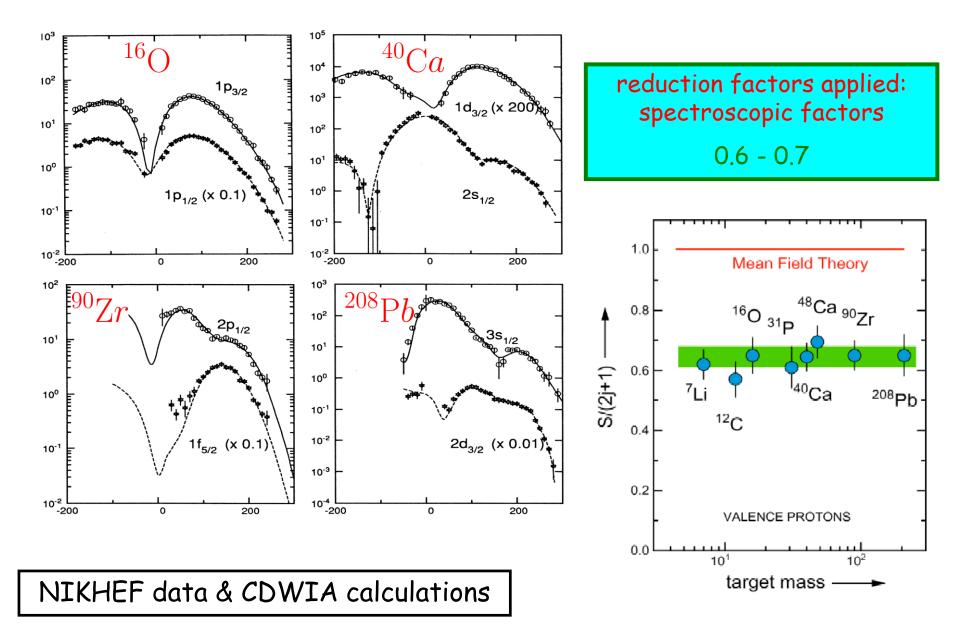
DWIA and RDWIA: excellent description of (e,e'p) data

Experimental data: p_m distributions

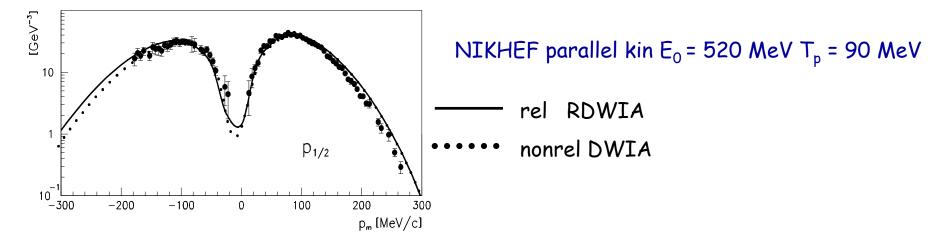


NIKHEF data & CDWIA calculations

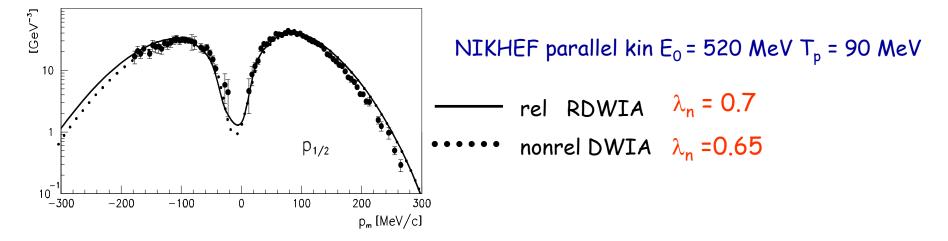
Experimental data: p_m distributions



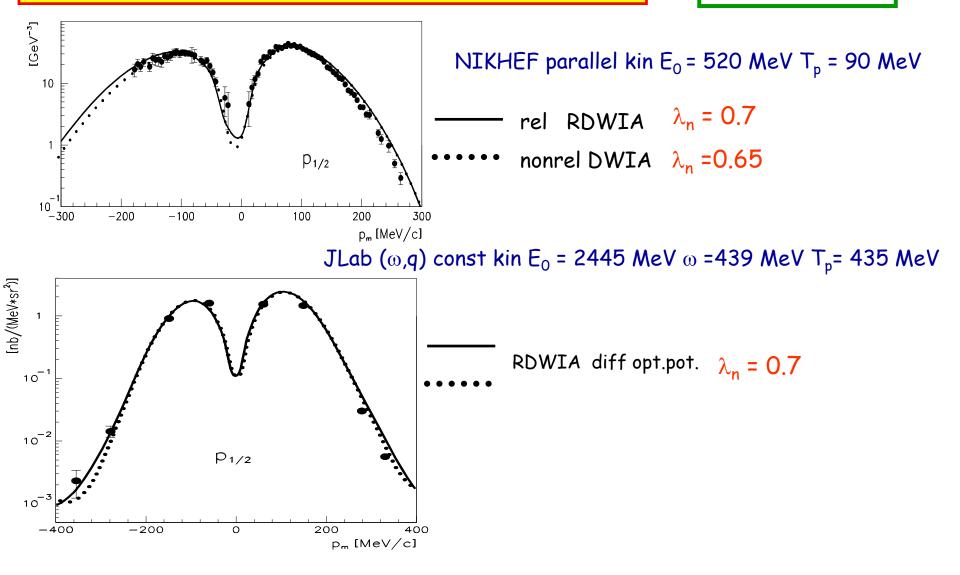




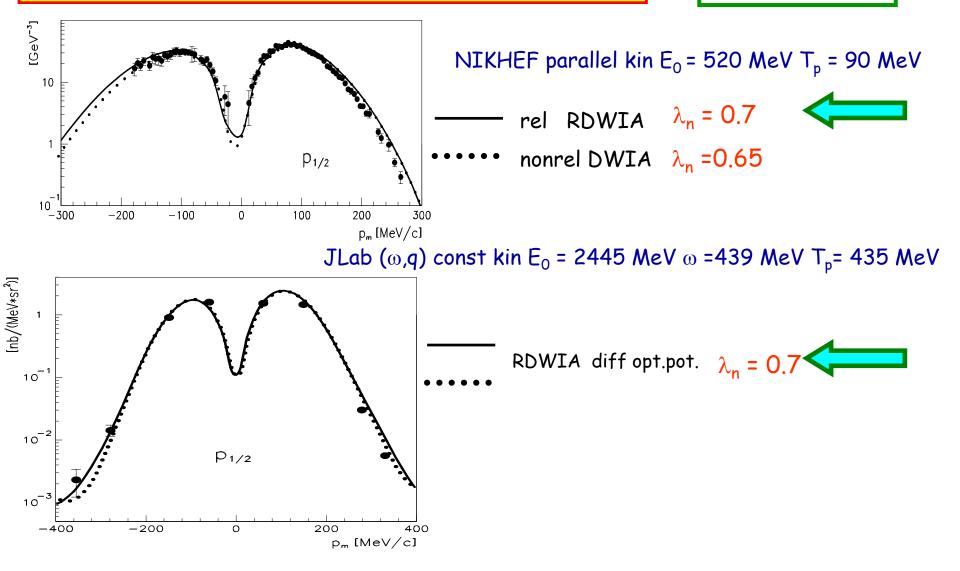




¹⁶O(e,e'p)







(e,e'p)

- DWIA-RDWIA: DWIA with relativistic corrections cannot account for all effects of relativity
- bound and scattering states should be obtained from a microscopic many-body calculation. Recent microscopic calculations of the spectral function and optical potential within a NR framework
- Experiments on nuclei of interest for neutrino experiments very useful
- Different kinematics to test theoretical models and investigate contributions sensitive to the kin. conditions
- Polarisation experiments give access to information not available from unpolarised c.s. measurements

$$e + A \Longrightarrow e' + N + (A - 1)$$

only e' detected inclusive (e,e')

$$e + A \Longrightarrow e' + N + (A - 1)$$

only e' detected inclusive (e,e')



$$\nu_l(\bar{\nu}_l) + A \Longrightarrow l^-(l^+) + N + (A - 1)$$

$$e + A \Longrightarrow e' + N + (A - 1)$$

only e' detected inclusive (e,e')



$$\nu_l(\bar{\nu}_l) + A \Longrightarrow l^-(l^+) + N + (A - 1) \checkmark$$

only final lepton detected inclusive CC

$$e + A \Longrightarrow e' + N + (A - 1)$$

only e' detected inclusive (e,e')



$$\nu_l(\bar{\nu}_l) + A \Longrightarrow l^-(l^+) + N + (A - 1) \checkmark$$

only final lepton detected inclusive CC
same model as for inclusive (e,e')

EXCLUSIVE SCATTERING: interaction through a 1-body current on a quasi-free nucleon, direct 1NKO

 EXCLUSIVE SCATTERING: interaction through a 1-body current on a quasi-free nucleon, direct 1NKO

INCLUSIVE SCATTERING: c.s given by the sum of integrated direct 1NKO over all the nucleons

 EXCLUSIVE SCATTERING: interaction through a 1-body current on a quasi-free nucleon, direct 1NKO

INCLUSIVE SCATTERING: c.s given by the sum of integrated direct 1NKO over all the nucleons

FINAL-STATE INTERACTION between the emitted nucleon and the residual nucleus

EXCLUSIVE SCATTERING: FSI

DWIA

FSI described by a complex OP, the imaginary part gives a reduction of the calculated c.s. which is essential to reproduce (e,e'p) data

EXCLUSIVE SCATTERING: FSI

DWIA

FSI described by a complex OP, the imaginary part gives a reduction of the calculated c.s. which is essential to reproduce (e,e'p) data

INCLUSIVE SCATTERING: FSI



sum of 1NKO where FSI are described by a complex OP with an imaginary absorptive part conceptually wrong because the flux is not conserved

INCLUSIVE SCATTERING: RGF

Green's Function Model (GF or RGF)

FSI are accounted for by the complex energy dependent OP: the formalism translates the flux lost toward inelastic channels, represented by the Im part of the OP, into the strength observed in inclusive reactions.

The OP is responsible for the redistribution of the flux in all the final-state channels and in the sum over all the channels the flux is conserved.

The OP becomes a powerful tool to include important inelastic contributions not included in other models based on the IA

FSI for the inclusive scattering : Green's Function Model

with suitable approximations (basically related to the IA) the components of the inclusive response can be written in terms of the s.p. optical model Green's function

the explicit calculation of the s.p. GF can be avoided by its spectral representation which is based on a biorthogonal expansion in terms of the eigenfunctions of the non Herm optical potential V and V⁺

matrix elements similar to RDWIA

scattering states eigenfunctions of V and V⁺ (absorption and gain of flux): the imaginary part redistributes the flux and the total flux is conserved

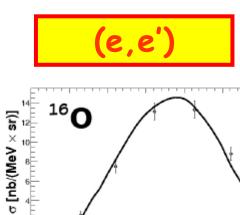
in each channel flux is lost towards other channels and flux is gained due to the flux in the other channels just toward the considered channel

Relativistic Green's Function Model

the imaginary part of the OP includes inelastic channels, contributions beyond 1NKO (rescattering, multi-nucleon, non-nucleonic contributions...) not included in usual models based in the IA

energy dependence of the OP reflects the different contribution of the different inelastic channels open at different energies, results sensitive to the kinematic conditions

inelastic channels more important in neutrino scattering



ö

o [nb/(MeV × sr)]

50

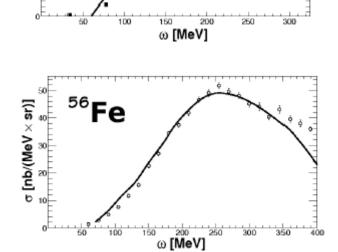
⁴⁰Ca

100



$$E_0 = 1080 \text{ MeV} \quad \vartheta = 32^{\circ}$$

$$E_0 = 841 \text{ MeV} \ \vartheta = 45.5^{\circ}$$



ω [MeV]

250

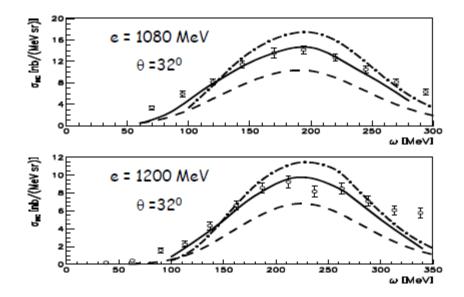
300

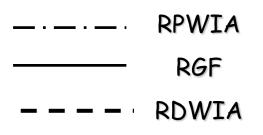
350

$$E_0 = 2020 \text{ MeV} \quad \vartheta = 20^\circ$$

A.Meucci et al. PRC 87 054620 (2013)



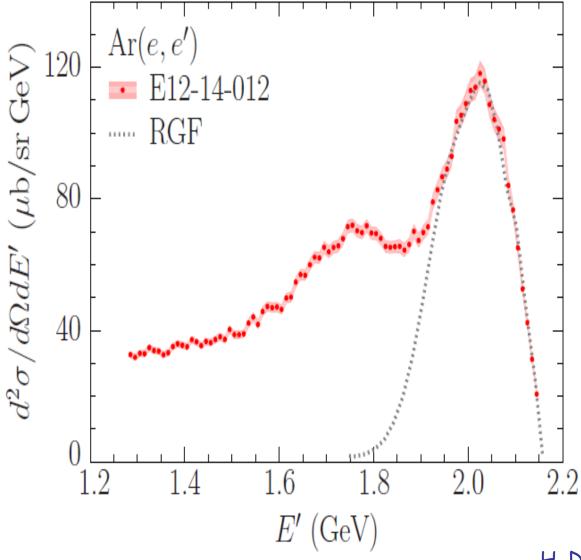




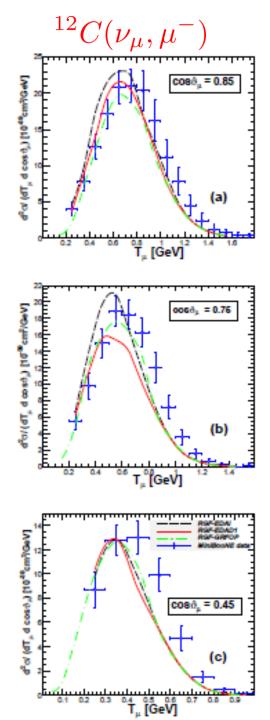
data from Frascati NPA 602 405 (1996)

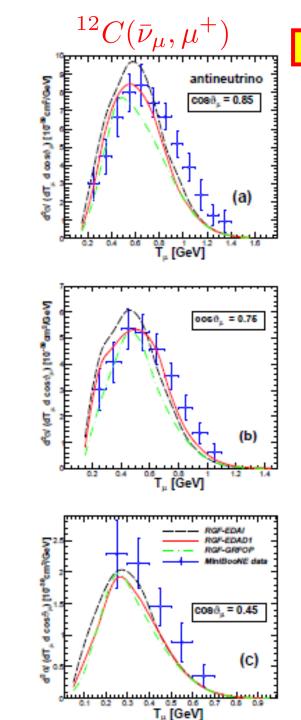


new data from JLab



H. Dai et al. arXiv:1810.10575

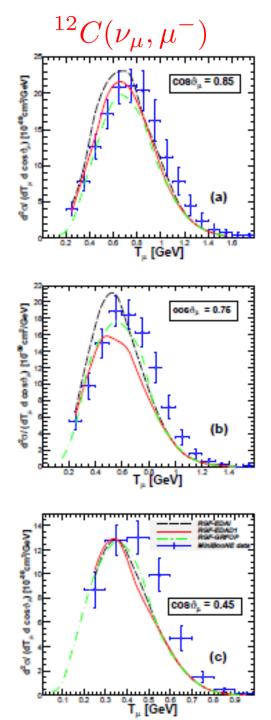


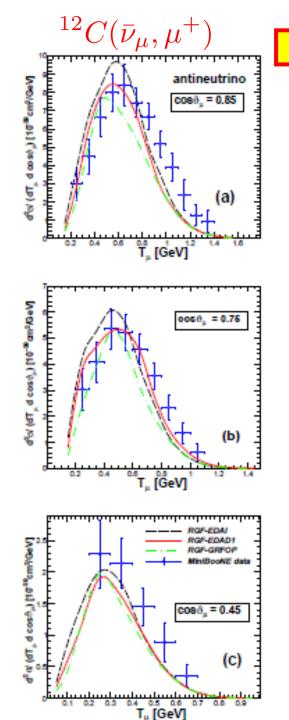


MiniBooNe CCQE data



M.V. Ivanov et al. PRC 94 014608 (2016)





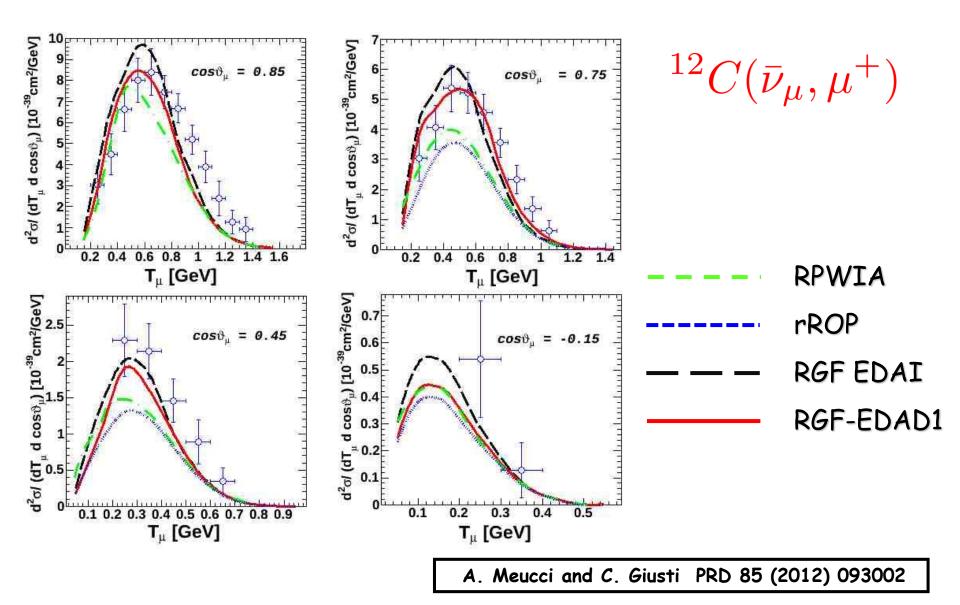
MiniBooNe CCQE data

different ROPs available for the calculations, with different Im parts



M.V. Ivanov et al. PRC 94 014608 (2016)

Comparison with MiniBooNe CCQE data



CONCLUSIONS

RGF: in many cases good agreement with (e,e'), CCQE (and NCE) data

RGF: microscopic OP would reduce theoretical uncertainties given by different phenomenological OP and would improve the theoretical content of the model

RGF: MEC non included, a new consistent model required

comparison of different theoretical models: helpful to test the models and keep all nuclear effects under control, the role of a specific effect or contribution depends on the model

new (e,e') experiments: nuclei of interest for neutrino experiments and in different kinematics useful to test the theoretical models