

possible

## Advances in emulsion-based (ECC) detectors data analysis and reconstruction techniques

Valeri Tioukov for INFN Napoli emulsion group

Year 1947 Year 2012 **Digital camera** image of a sensitive emulsion laver 290x300 microns field of view

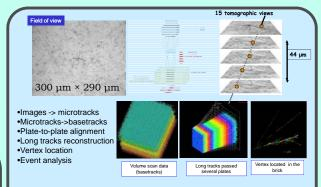
Automated scanning systems with computer-driven microscope and equipped with digital camera - the approach first applied in Nagoya Emulsion group in Japan (idea in 1974). Since 1994 Italian groups join to the automatic scanning development. In 2004 the first prototype of the European Scanning System (ESS) developed for OPERA scanning was operating in Naples. About 32 ESS were constructed and works now in European labs. The additional R&D is ongoing for increase of the scanning power (continuous motion and HW upgrade) and bring it to 50-100 cm^2/h (factor 2-4 in respect to standard ESS).

- •Advantages of nuclear emulsion tracker: unique submicron precision
- truly 3-dimensional information
- •no high voltage required easy to transport
- •Disadvantages:
- •difficult to read-out (improved with the automated scanning systems development) •no time-stamp - all tracks collected during the emulsion life superimpose
- •sensitive to the elevated temperatures (>27 C) •Main Applications:
- •neutrino physics (OPERA), cosmic rays (suitable to balloons) Muon Radiography
- •Dark Matter (WIMP) research

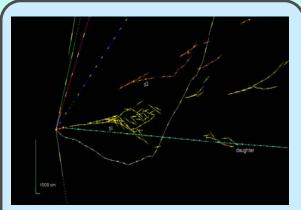
The sequence of tomographic images of the emulsion layer by 3-dim segment followed (microtrack) reconstruction. The microtracks is the basic information coming from the on-line scanning system for the following event reconstruction



Automation and image processing technology gives a new life to one of the most historical particles detector

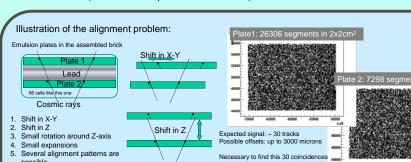


Starting from the 3-d space segment (microtrack) the reconstruction process in ECC pass the following steps: alignment, long tracks reconstruction, vertex reconstruction and event analysis. Tracking and vertexing are similar to ones used in other 3-d vertex detectors. Alignment is the procedure specific for the emulsions and consists in the search of the matched tracks patterns in the consecutive emulsion plates. Without the time stamp the patterns matching is the only way to separate tracks accumulated after the detector assembling from the transportation tracks and from other background types.



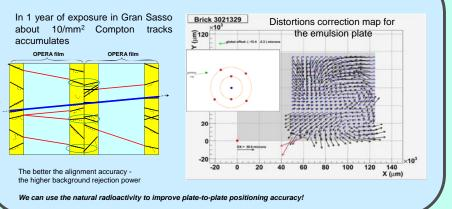
OPERA Candidate to the  $\tau$  1-prong hadron decay mode

- invariant mass of γ-rays 1 and 2: 120 ± 20 (stat)± 35(syst) MeV/c2 supporting the hypothesis  $\pi^0 \rightarrow \gamma \gamma$
- assuming the charged decay product as  $\pi^-$ , the invariant mass of  $\pi^{-}$  and 2 gammas: 640 +125 ... HeV/c<sup>2</sup> compatible with the  $\rho(770)$  mass



using the position and angular information and calculate the Z-offset and Affine transformations between 2 patterns

Emulsion deformations and the Compton alignment for Changeable Sheets Doublets



With ECC it is possible to obtain a very precise and complete physics information about the reconstructed event:

- •Precise event topology reconstruction with submicron accuracy including short decays and kinks research
- •Particles identification using dE/dX and multiple scattering information
- •Particles momentum reconstruction using the Multiple Coulomb Scattering
- •Electromagnetic showers reconstruction